

Shepherd

www.shepherdcasters.com 800-253-0868

Our Promise to our Customers

Shepherd Caster will provide mobility solutions that meet our customers' needs through a combination of design excellence, quality manufacturing, global sourcing, and environmental responsibility. We are committed to the continued success of our customers, our employees and our communities. When you purchase a Shepherd Caster it's a matter of pride for us and trust for you.

A Leading Supplier for over 60 Years

Shepherd Caster is a leading designer of cutting edge mobility solutions for a variety of OEM markets and applications. For over 60 years we have prided ourselves on responding to our customers' needs with outstanding quality, on time delivery, and excellent value at competitive prices.

Our casters, found throughout a variety of industries including furniture, store fixture, medical, business machine and institutional-have long been a benchmark for quality and design in the industry. We have an experienced sales force and established global distribution network ready to assist you in finding the right solution that meets all of your mobility needs. If the right caster is not available among our thousands of standard products, we have the design expertise, manufacturing knowledge, and capability to create a custom solution to meet any of your requirements.





Food Service Industry Many Shepherd casters are NSF listed for use in the food services industry.



Quality Certification ISO 9001:2015



One-Year Limited Warranty See "Terms of Use" at:

Our Company

Shepherd is a leading brand of Colson Group—
the global leader in casters and wheels. Colson Group's
unique and proprietary global footprint provides our
customers with available services and capabilities
unmatched by any other manufacturer.



- · The most complete product offering in the world
- · One-stop shopping for any application and budget
- · Local service worldwide, ready for any business need
- The most experienced sales, engineering, manufacturing and quality teams
- · The highest value for your caster dollar



Utilizing the latest in available technologies, our global design and engineering teams ensure every detail in performance, materials and aesthetics are delivered to meet customers' expectations and safety standards. From concept, to FEA and rapid prototyping—we bring your needs to reality.

Manufacturing

With leading manufacturing facilities located around the world, Shepherd takes a strategic approach to manufacture our products in the regions that best support the needs of our customers.

We are proud to be the



leaders in USA Made casters, and constantly strive to set the standards in caster

manufacturing, innovation and automation.

Quality



Industry leading test labs and global quality systems confirm our casters meet stringent quality standards. Our in-house capabilities ensure all designs meet or exceed industry standards (ANSI:ICWM standard) to keep your products safe and mobile.

Service

Customer expectations and requirements are met through a combined success of teamwork, expertise, technology, and commitment to excellence in design and manufacturing.

Our leading teams of inside and outside sales support are the most experienced in the industry, and are positioned around the U.S. to provide local support for all of your caster needs. We are committed to providing the service and support that you can rely on every time.

Online Drawings & CAD Models

Save time on your next design, and quickly download any of the casters you see in our catalog in your native CAD format. You can download **3D Models**, **2D Drawings** or **Data Sheets** for any of your design, procurement or quality needs.

Download app or go to www.shepherdcasters.com/CAD



- Quickly configure caster models to your desired specifications
- Download the model in your native CAD format
- Know that you are adding a viable product into your design
- Easily share the drawing or data sheet with your team to keep everyone in the loop



Contents

Multi Purpose Casters



Regent Page 5-7



Monarch Page 8



General Duty Page 9

Low Profile Casters



00 Series Page 10



BLS/BMS Page 11



Page 12

Decorative Performance



Page 13



Page 14

Single Wheel Plastic/Nylon Casters



Eclipse Page 15



Optimus Page 16



Genesis Page 17



Nylon Page 18-19

Ball and Spherical Casters



Ball Page 20-21



Baron Page 22

Twin Wheel Casters



Design Innovation Page 23



Softech Page 24-25



Ultima Page 26-27





Pacer Source II Page 28 Page 29



Chair Page 30



Twin Med



GRX

Specialty Casters



Specialty Casters Page 34-35

Pemco Casters



Shopping Cart Page 36-37

Definitions and Components



Nomenclature/Terms Page 38-39



Wheels Page 40-47



Sockets Pages 40-49



Glides Page 50

Fastening Information





Fastenings Page 51-58

Watch For ...



Now you have the freedom to specify USA made casters!





Many models are listed to be used in food industry by the National Sanitation Foundation (consult factory).

Regent



Features

- Industry leading selection and overall value
- Fast deliveries for any order quantity
- · High-strength & heat treated steel for increased durability and caster life
- Dual ball raceways
- RoHS compliant zinc plating for corrosion resistance
- Octagon washer on stem models for easy installation
- NSF approved (less thread guards)

Applications

- · Store fixtures
- Carts
- Institutional Equipment
- Food Service Equipment
- Furniture
- Janitorial Equipment
- Office Equipment
- Racks and Storage Equipment
- Medical Equipment

Options

- Brakes: available on all sizes (see below and product pages for details).
- Finishes: Zinc plating standard; optional finishes available (see below).
- **Fastenings & Wheels:** additional fastening sizes and wheel options available. Consult factory.
- 1-5/8" Diameter Models: see Mighty-Mite on page 34.





Wheel Selection



















| | Polyoletin | Hard or Soft Rubber | Thermoplastic Rubber (TPR) | Polyurethane (TPU) | 3" No-Matic | Vipor | Mono lech E | 5" Precision Bearing MonoTech |
|---------------------|------------|------------------------|-------------------------------|-----------------------|-------------|------------|----------------|----------------------------------|
| Floor Protection* | ✓ | ✓ | √ + | √ + | √ ÷ | V + | √ + | √ + |
| Non-Marking | ~ | ✓ | √ + | √ + | | √ + | √ + | √ + |
| Durability | √ + | ✓ | ✓ | √ + | ✓ | √ + | √ + | √ + |
| Cushioned Ride | | ✓+ (soft) | ✓ | ✓ | √ + | ✓ | √ + | √ + |
| Chemical Resistance | √ + | ~ | ✓ | √ + | ✓ | √ + | √ + | √ + |
| | | | | | | | | |

^{*}See pages 40 for application details.

Brake Selection



Side Brakes for 2", 2-1/2" and 3" models. Add [B] at end of model.



Top Lock Brakes 3" and diameter models. Add [TL] at end of model. Not compatible with top plate models.



Tread Lock Brakes 4" and 5" models. Add [B] at end of model.



Side Brakes 4" and 5" models. Add [SB] at end of model.

Finish Options

Replace standard Zinc [ZN] in Part Number with appropriate finish code. Minimum order quantities may apply.



Socket Options

Shepherd has many solutions to help you mount your casters to your equipment quickly and easily. See pages 48-49 for more information.



Connects casters to wood











Weldable caster mount



Connect casters to PVC pipe legs



Connect casters to threaded pipes



Regent continues next page

[PN]



Regent

from previous

page

Stem Models







Grip Neck



Tshepherd

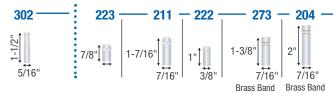
Expanding Adapter

| | Wheel Diameter (Inches) | Tread Width (Inches) | Mounting Height (Inches) | Swivel Radius (Inches) | Tread Type | Dynamic Load (Pounds) | Base Model Number (Add fastening code) | Fastening Selection* | |
|-------------------------|-------------------------------|----------------------------|--------------------------------|---------------------------|-------------------------------------|-----------------------------|---|-------------------------------|--|
| | | | | | Soft Rubber | | PRE20ZN-3R PRE20ZN-TPR | Threaded: 532, 507, 500, 637, | |
| | | | | 1-15/16" | Thermoplastic Rubber Hard Rubber | | PRE20ZN-3H | 605. 634 | |
| | 2" | 13/16" | 2-5/8" | Side Brake: | Polyurethane | | PRE20ZN-TPU | , | |
| | _ | 10, 10 | | 2-1/8" | Solid Wall Polyolefin | | PRE20ZN-3ES | Grip Neck: 302 | |
| | | | | 2-1/0 | Polyolefin | | PRE20ZN-3E | Grip Ring: 223, 211, 222, 273 | |
| | | | | | Vipor | | PRE20ZN-VPR01(CG) | | |
| П | | | | Swivel & | Soft Rubber | | PRE25ZN-3R | Threaded: 532, 507, 500, 637, | |
| | | 13/16" | 3-1/8" | Side Brake: | Thermoplastic Rubber | | PRE25ZN-TPR | 634, 605 | |
| | 2-1/2" | | | 2-1/8" | Hard Rubber | | PRE25ZN-3H | Grip Neck: 302 | |
| 2 | | | | 2-1/0 | Polyurethane | | PRE25ZN-TPU | dip Neck. 302 | |
| 2 | | | | | Polyolefin | | PRE25ZN-3E | Grip Ring: 223, 211, 222, 273 | |
| ; [| | | | Swivel and Side | Soft Rubber | | PRE30ZN-3R | | |
| 5 | | | | Brake: | Thermoplastic Rubber | | PRE30ZN-TPR | Threaded: 532, 507, 500, 637 | |
| | | | | | No-Matic | | PRE30ZN-NOM | 634, 605, 748 | |
| 5 | 3" | 13/16" | 3-1/2" | 2-1/2" | Hard Rubber | | PRE30ZN-3H | , , , , , , , | |
| 2 | Ū | 10/10 | 0 1/2 | Top Lock Brake: | Polyurethane | | PRE30ZN-TPU | Grip Neck: 302 | |
| Š | | | | 3-5/16" | Polyolefin | | PRE30ZN-3E | Grip Ring: 223, 211, 222, 273 | |
| אוסשכוט טוו ואכאנ ו משכ | | | | | MonoTech | | PRE30ZN-MNT | unp mig. 220, 211, 222, 270 | |
| ומנכ | | | | | Vipor | | PRE30ZN-VPR01(CG) | | |
| 2 | | | | 3-7/16" | Soft Rubber | | PRE40ZN-3R | Threaded: 605, 741, 748, 705, | |
| ш | | | | Side Brake: | Thermoplastic Rubber | | PRE40ZN-TPR | 800. 806 | |
| | 4" | 15/16" | 4-3/4" | 3-1/2" | Hard Rubber | | PRE40ZN-3H PRE40ZN-TPU | 800, 800 | |
| | 4 | 13/10 | 4-3/4 | | Polyurethane Polyolefin | | PRE40ZN-3E | Grip Ring: 211, 273, 204 | |
| | | | | Top Lock Brake: | MonoTech | | PRE40ZN-MNT | Evnanding Adaptor: 440 455 | |
| | | | | 4-1/16" | Vipor | | PRE40ZN-VPR01(CG) | Expanding Adapter: 440-455 | |
| - | | | | | Soft Rubber | | PRE50ZN-3R | | |
| | | | | | Thermoplastic Rubber | | PRE50ZN-TPR | Threaded: 605, 741, 748, 705, | |
| | | | | 0 1 10 0 : | Hard Rubber | | PRE50ZN-3H | 800, 806 | |
| | 5" | 15/16" | 5-3/4" | Swivel & Brake: | Polyurethane | | PRE50ZN-TPU | · | |
| | • | .0, 10 | 5 0, 1 | 4-1/8" | Polyolefin | | PRE50ZN-3E | Grip Ring: 211, 273, 204 | |
| | | | | | MonoTech | | PRE50ZN-MNT | Expanding Adapter: 440-455 | |
| | | | | | MonoTech Precision Bearing | | PRE50ZN-MNT33(GG) | Expanding reapton 440 400 | |

*To order, include **blue** fastener code in **Base Model Number**. Example: PRE40**605**ZN-3R

Threaded Stem 532 — 507 — 500 — 637 — 605 — 634 - 741 — 748 -**- 705 —— 800 — 806** $\frac{3}{3} \frac{1}{5} \frac{1}{16} \frac{1$

Grip Neck Grip Ring Stem



Expanding Adapter Stem



1-5/8"-1-11/16"...447

1-3/8" - 1-7/16" . . . **445** 1-1/2" - 1-9/16" . . . **446**

Fits Round Tube —— | Fits Square Tube -

| The oqual o Tube | |
|------------------------|-------|
| Tubing ID Range | .Code |
| 7/8"-15/16" | |
| 1" - 1-1/16" | 452 |
| 1-1/8" - 1-3/16" | 453 |
| 1-1/4" - 1-5/16" | 454 |
| 1-3/8" - 1-7/16" | 455 |
| | |



Side Brakes for 2", 2-1/2" and 3" models. Add [B] at end of model.



Top Lock Brakes 3" and 4" diameter models. Add [TL] at end of model.



Tread Lock Brakes 4" and 5" models. Add [B] at end of model.



Side Brakes 4" and 5" models. Add [SB] at end of model.

Regent continues next page

www.shepherdcasters.com







Rigid Top Plate

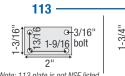
Top Plate Models

Stem Models on Previous Page

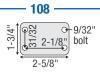
| Wheel Diameter (Inches) | Tread Width (Inches) | Mounting Height (Inches) | Swivel Radius (Inches) | Tread Type | Dynamic Load (Pounds) | Swivel Base Model Number (Add fastening code) | Rigid Base Model Number | Fastening Selection* |
|-------------------------------|----------------------------|--------------------------------|---------------------------|----------------------------|-----------------------------|--|-------------------------|-------------------------|
| | | | | Soft Rubber | 80 | PRE20ZN-3R | | |
| | | | 4.45(40)) | Thermoplastic Rubber | 80 | PRE20ZN-TPR | | 1 |
| | | | 1-15/16" | Hard Rubber | 90 | PRE20ZN-3H | | Swivel: |
| 2" | 13/16" | 2-5/8" | Side Brake: | Polyurethane | 90 | PRE20ZN-TPU | | 113, 108 |
| | | | 2-1/8" | Solid Wall Polyolefin | 90 | PRE20ZN-3ES | | |
| | | | 2 1/0 | Polyolefin | 90 | PRE20ZN-3E | | |
| | | | | Vipor | 90 | PRE20ZN-VPR01(CG) | | |
| | | | Swivel & Side | Soft Rubber | 80 | PRE25ZN-3R | | |
| | | | Brake: | Thermoplastic Rubber | 80 | PRE25ZN-TPR | | Swivel: |
| 2-1/2" | 2-1/2" 13/16" | 3-1/8" | 2-1/8" | Hard Rubber | 95 | PRE25ZN-3H | | - Swivei: |
| | | | 2-1/0 | Polyurethane | 95 | PRE25ZN-TPU | | |
| | | | | Polyolefin | 95 | PRE25ZN-3E | | |
| | | | Swivel and | Soft Rubber | 110 | PRE30ZN-3R | PRI30120ZN-3R | |
| | | | | Thermoplastic Rubber | 110 | PRE30ZN-TPR | PRI30120ZN-TPR | Swivel: |
| | | | Side Brake: | No-Matic | 110 | PRE30ZN-NOM | PRI30120ZN-NOM | 113, 108, |
| 3" | 13/16" | 3-1/2" | 2-1/2" | Hard Rubber | 120 | PRE30ZN-3H | PRI30120ZN-3H | 120 Rigid: 120 |
| 3 | 13/10 | 3-1/2 | Top Lock Brake: | Polyurethane | 120 | PRE30ZN-TPU | PRI30120ZN-TPU | |
| | | | 3-5/16" | Polyolefin | 120 | PRE30ZN-3E | PRI30120ZN-3E | |
| | | | | MonoTech | 120 | PRE30ZN-MNT | PRI30120ZN-MNT | |
| | | | | Vipor | 120 | PRE30ZN-VPR01(CG) | PRI30120ZN-VPR01(CG) | |
| | | | 3-7/16" | Soft Rubber | 125 | PRE40ZN-3R | PRI40120ZN-3R | |
| | | | | Thermoplastic Rubber | 125 | PRE40ZN-TPR | PRI40120ZN-TPR | |
| | | | Side Brake : | Hard Rubber | 150 | PRE40ZN-3H | PRI40120ZN-3H | Swivel: 120 |
| 4" | 15/16" | 4-7/8" | 3-1/2" | Polyurethane | 150 | PRE40ZN-TPU | PRI40120ZN-TPU |] |
| | | | Ton Look Drokov | Polyolefin | 150 | PRE40ZN-3E | PRI40120ZN-3E | Rigid: 120 |
| | | | Top Lock Brake: | MonoTech | 150 | PRE40ZN-MNT | PRI40120ZN-MNT | |
| | | | 4 -1/16 " | Vipor | 120 | PRE40ZN-VPR01(CG) | PRI40120ZN-VPR01(CG) | |
| | | | | Soft Rubber | 130 | PRE50ZN-3R | PRI50120ZN-3R | |
| | | | | Thermoplastic Rubber | 130 | PRE50ZN-TPR | PRI50120ZN-TPR | |
| | | | Swivel & | Hard Rubber | 150 | PRE50ZN-3H | PRI50120ZN-3H | Swivel: 120 |
| 5" | 15/16" | 5-7/8" | Side Brake: | Polyurethane | 150 | PRE50ZN-TPU | PRI50120ZN-TPU | D: : 1 466 |
| | | | 4-1/8" | Polyolefin | 150 | PRE50ZN-3E | PRI50120ZN-3E | Rigid: 120 |
| | | | | MonoTech | 160 | PRE50ZN-MNT | PRI50120ZN-MNT | |
| | | | | MonoTech Precision Bearing | 160 | PRE50ZN-MNT33(GG) | PRI50120ZN-MNT33(GG) | |

*To order, include **blue** fastener code in **Base Model Number**. Example: PRE30 $\underline{113}$ ZN-3R \bigstar

Swivel Top Plate

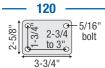


Note: 113 plate is not NSF listed for food service industry.









Rigid Top Plate

Tread Lock Brakes

4" and 5" models. Add [B] at end of model.



Side Brakes 4" and 5" models. Add [SB] at end

of model.



Side Brakes for 2", 2-1/2" and 3" models. Add [B] at end of model.







Monarch Hooded Casters



Features

- Extended hood helps prevent pinch points and material entanglement
- Zinc finish
- Double ball bearing raceways
- Octagon washer on threaded stem for easy installation
- · Heat treated

Applications

- Fixtures
- Institutional Equipment
- Equipment Carts
- Furniture
- Mechanical Creepers
- Seating
- Medical Equipment

Options

- **Finishes:** Zinc plating standard; optional finishes available by special order. Consult factory for details.
- **Fastenings:** Others sizes available by special order; consult factory.





Wheel Selection















| | Polyolefin | Hard or Soft Rubber | Thermoplastic Rubber | Polyurethane Tread | 3" No-Matic | Vipor | MonoTech |
|-------------------------------|------------|------------------------|-------------------------|-----------------------|-------------|------------|------------|
| Floor Protection ¹ | ~ | ✓ | V + | √ + | √ + | √ + | √ + |
| Non-Marking | ✓ | ~ | √ + | √ + | | √ + | √ + |
| Durability | √ + | ✓ | ✓ | √ + | ✓ | √ + | √ + |
| Cushioned Ride | | ✓+ (soft) | ✓ | ✓ | √ + | ✓ | √ + |
| Chemical Resistance | V + | ✓ | ✓ | √ + | ~ | √ + | √ + |

¹ See pages 40 for application details.

| Wheel Diameter (Inches) | Tread Width (Inches) | Mounting Height (Inches) | Swivel Radius (Inches) | Tread Type | Dynamic Load (Pounds) | (Add fastening code) | Fastening Selection ² | |
|-------------------------------|----------------------------|--------------------------------|------------------------------|---------------------------------------|-----------------------------|----------------------------|----------------------------------|--|
| | | | | Soft Kudder | 80 | PIVINZUZN-3K | Threaded: 507, 605 | |
| | | | | TPR | 80 | PMN20ZN-TPR | , ´ | |
| OII | 10/10 | 0. 5 /0!! | 0.4/401 | Hard Rubber | 90 | PMN20ZN-3H | Grip Ring: 223, 211 | |
| 2" | 13/16" | 2-5/8" | 2-1/16" | Polyurethane Solid Wall Polyolefin | 90 | PMN20ZN-TPU PMN20ZN-3ES | Grip Neck: 302 | |
| | | | | Polyolefin | 90 | PMN20ZN-3E | Plate: 113, 108 | |
| | | | | Vipor | 90 | PMN20ZN-VPR01(CG) | | |
| | | | | Soft Rubber | 80 | PMN25ZN-3R | | |
| | | | | | | | Threaded: 507, 605 | |
| 0.4/011 | 13/16" | 3-1/8" | 2-1/8" | TPR | 80 | PMN25ZN-TPR | Crim Dimer. 000 011 | |
| 2-1/2" | | | | Hard Rubber | 95 | PMN25ZN-3H | Grip Ring: 223, 211 | |
| | | | | Polyurethane | 95 | PMN25ZN-TPU | Plate: 113, 108 | |
| | | | | Polyolefin | 95 | PMN25ZN-3E | 1 10101 110, 100 | |
| | | | | Soft Rubber | 110 | PMN30ZN-3R | | |
| | | | | TPR | 110 | PMN30ZN-TPR | | |
| | | | | No-Matic | 110 | PMN30ZN-NOM | Threaded: 507, 605 | |
| 3" | 13/16" | 3-1/2" | 2-1/2" | Hard Rubber | 120 | PMN30ZN-3H | Grip Ring: 223, 211 | |
| 3" | 13/10 | 3-1/2 | 2-1/2 | Polyurethane | 120 | PMN30ZN-TPU | urip ning. 223, 211 | |
| | | | | Polyolefin | 120 | PMN30ZN-3E | Plate: 113, 108 | |
| | | | | MonoTech | 120 | PMN30ZN-MNT | 1 | |
| | | | | Vipor | 120 | PMN30ZN-VPR01(CG) | 1 | |





²To order, include **blue** fastener code in **Base Model Number**. Example: PMN20<u>605</u>ZN-3R ▲

| • | Thread | ed Stem | Grip Neck | Grip Ring | Top Plate | |
|-----|--------------|----------------------|-----------------|--------------------------|------------------------------|---|
| - 1 | 507 — | 605 | 302 — | <u>- 223 - 211 - </u> | 113 —— | 108 |
| | 1"↓ 5/16" | 1-1/2" UNC16 3/8" | 1-1/2" 5/16" | 7/8" 1-7/16" 7/16" 7/16" | 3/16" 91/E 1-9/16 bolt 2" | 9/32" P 0 0 0 9/32" P 2-1/8" bolt |

Socket Options

Shepherd has many solutions to help you mount your casters to your equipment quickly and easily. See pages 48-49 for more information.





General Duty

Features

- Economical mobility solution
- Zinc finish
- RoHS (consult factory)
- Single race
- Nut and bolt axle
- Nickel plated kingpin for smooth swivel

Applications

- Store Fixtures
- Furniture
- Material Handling
- Institutional Equipment
- Industrial Equipment

Options

 Brake: available on all swivel models (excludes steel wheel tread types).
 Add [B] to end of model number.



RoHS Environmentally friendly (Consult factory)

(Consult factory)



Wheel Selection



Soft Rubber (Black)



Hard Rubber (Dark Grey)



Polyolefin

| Wheel Diameter (Inches) | Tread Width (Inches) | Mounting Height (Inches) | Swivel Radius (Inches) | Tread Type | Dynamic Load (Pounds) | Swiver top Plate Woder | Rigid Top Plate Model Number | Fastening Selection See page 60-62 for General Duty plate drawings. | | | |
|-------------------------------|----------------------------|--------------------------------|------------------------------|-------------------------|-----------------------------|------------------------|---------------------------------|---|---------------|---------------|--|
| | | | 1-13/16" | Soft Rubber (Black) | 90 | PSQ20112ZN-3R | PRQ20122ZN-3R | 112 Swivel: 1-7/8" x 2-9/16" | | | |
| | 13/16" | 2-1/2" | Brake: | Polyolefin | 125 | PSQ20112ZN-3E | PRQ20122ZN-3E | 122 Rigid: 1-1/2" x 2-21/32" | | | |
| | | | 2-1/8" | Hard Rubber (Dark Grey) | 125 | PSQ20112ZN-3H | PRQ20122ZN-3H | Bolt Spacing: (15/16" x 2-1/8") 1/4" Bolt | | | |
| | | | 2-1/4" | Soft Rubber (Black) | 100 | PSQ25115ZN-3R | PRQ25123ZN-3R | 115 Swivel: 2-3/4" x 3-7/8" Bolt Spacing: (1-3/4" x 3") | | | |
| | 1-1/8" | 3-1/4" | Brake: | Polyolefin | 175 | PSQ25115ZN-3E | PRQ25123ZN-3E | 123 Rigid: 2-1/8" x 4-3/8" | | | |
| | | | 2-3/4" | Hard Rubber (Dark Grey) | 175 | PSQ25115ZN-3H | PRQ25123ZN-3H | Bolt Spacing: (1-1/16" x 3-1/2") 5/16" Bolt | | | |
| | | | 2-5/8" | Soft Rubber (Black) | 150 | PSQ30119ZN-3R | PRQ30124ZN-3R | 119 Swivel: 3-1/8" x 4-1/8" Bolt Spacing: (2-3/8" x | | | |
| 3" | 1-1/4" | 3-13/16" | | Polyolefin | 210 | PSQ30119ZN-3E | PRQ30124ZN-3E | 3-3/8" to 3-7/16") | | | |
| | | | | | | 3-1/4" | Hard Rubber (Dark Grey) | 225 | PSQ30119ZN-3H | PRQ30124ZN-3H | 124 Rigid: 2-5/16" x 4-7/8" Bolt Spacing: (1-3/16" x 4") 5/16" Bolt |
| | | | 3-7/16" | Soft Rubber (Black) | 200 | PSQ40121ZN-3R | PRQ40125ZN-3R | 121 Swivel: 4" x 5-1/8" Bolt Spacing: (3" x 4") | | | |
| 4" | 1-3/8" | 5" | Brake: | Polyolefin | 250 | PSQ40121ZN-3E | PRQ40125ZN-3E | 125 Rigid: 3-1/16" x 6-1/8" | | | |
| | | | 3-9/16" | Hard Rubber (Dark Grey) | 300 | PSQ40121ZN-3H | PRQ40125ZN-3H | Bolt Spacing: (1-3/4" x 5") 3/8" Bolt | | | |

Swivel Plate



Rigid Plate





Friction Brake

Available on swivel models except steel wheel. Add [**B**] at end of model.



00 Series Low Profile

▼ RoHS Environmentally friendly (Consult factory)

Industry leading selection and overall value

- · Fast deliveries for any order quantity
- Sleek, low profile design
- Up to 300 lb. capacity per
- Dual ball bearing raceways for smooth and dependable
- · Many models with polyolefin log wheel are NSF approved (consult factory)

Applications

- Electronic Equipment
- Business Machines
- Store Fixtures
- Laboratory Equipment
- · Vending Machines
- Dolly Solutions
- Refrigeration Units

Options

 Side Lock Brake: Available on all 2" models. To order, add [B] to end of model.



Thumb Screw Brake:

Available by special order; consult factory for details.

Finishes: Zinc plating standard; optional finishes available. Consult factory.









Polished Nickel

Bright Chrome

Copper Oxide

Black Oxide

Wheel **Selection**

> Floor Protection¹ Non-Marking Durability **Cushioned Ride**



(Dark Grey)



Rubber (TPR)

(Grey)



(Loden Grey)



(Black)

V+



Polvolefin Dual (Black) **V**+

| Chemical Resistance | ~ |
|-----------------------------------|-------------------|
| ¹ See pages 40 for app | lication details. |

| Wheel Diameter (Inches) | Tread Width (Inches) | Mounting Height (Inches) | Swivel Radius (Inches) | Tread Type | Dynamic Load (Pounds) | Base Model Number (Add fastening code) | Fastening Selection ² |
|-------------------------------|------------------------------|--------------------------------------|---|---------------------------------|--|--|--|
| 1-7/16" | 1-11/16" | Stem: 2-1/8" Plate: 2-3/16" | | Polyolefin Log (Black) | 150 | C0014ZN-POL01(KK) | Threaded: 605, 741, 748 Grip Ring: 211, 273 Plate: 120 |
| 2" | Dual Stem: (each): 2-3/4" 2" | | Soft Rubber Dual (Dark Grey) TPR Dual (Grey) Hard Rubber Dual (Loden Grey) Polyolefin Dual (Black) Polyolefin Log (Black) | 180 180 225 225 300 | C0020 ZN-SFR01(GG) C0020 ZN-TPR01(GG) C0020 ZN-HDR01(GG) C0020 ZN-POS01(KK) C0020 ZN-POL01(KK) | Threaded: 605, 741, 748 Grip Ring: 211, 273 Plate: 120 | |

²To order, include **blue** fastener code in **Base Model Number**. Example: C0020<u>605</u>ZN-SFR01(GG)





Socket Options

Shepherd has many solutions to help you mount your casters to your equipment quickly and easily. See pages 48-49 for more information.



BLS/BMS SeriesBusiness Machine Low Profile

Features

- Designed to achieve the highest load capacity in a sleek, low profile design
- Heavy gauge steel for maximum durability
- Innovative wheel materials for ease of mobility and trusted performance
- RoHS (consult factory)

Applications

- Copiers
- Business Machines
- Vending Machines
- Computer Storage
 Devices
- Refrigerated Displays
- Electronics Cabinets
- Vending Machines
- Dolly Solutions
- Refrigeration Units

Options

 Sure-Lok Brake available on 3" swivel & rigid glass



filled nylon and urethane models (swivel radius is 2-5/8"). Add

model number.

 Thumb Screw Brake available on 3" swivel models (swivel radius 2-7/16"). Add [B] to end of model number.





Wheel Selection

Floor Protection¹ Non-Marking Durability



Polyolefin (2-1/2" models)



Phenolic (2-3/8" and 3" models)



Glass Filled Nylon (3" models)



(55-65 Shore D Durometer) (3" models)

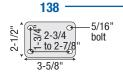
| (3" models) |
|-------------|
| √ + |
| √ + |
| √ + |
| ✓ |
| √ + |

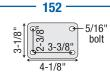
Ease of Rolling
Chemical Resistance

See pages 40 for application details.

| Wheel Diameter (Inches) | Tread Width (Inches) | Mounting Height (Inches) | Swivel Radius (Inches) | Tread Type | Dynamic Load (Pounds) | Bearing Type | Swivel Top Plate Model Number | Rigid Top Plate Model Number | Fastening Selection | | | | | | | | | |
|-------------------------------|----------------------------|--------------------------------|------------------------------|--------------------|-----------------------------|-----------------|----------------------------------|---------------------------------|------------------------|---------|---------|---------|--------------------|-----|----------------|-------------------------------|-------------------------------|------------|
| 2-3/8" | 1-5/8" | 3-7/32" | 2-3/32" | Phenolic | 600 | Roller | BLS23 138 TZ-PHN51(KK) | BLR23 138 TZ-PHN51(KK) | Plate: 138 | | | | | | | | | |
| 2-1/2" | 1-3/4" | 3-5/16" | 2-1/4" | Polyolefin | 400 | Roller | BLS25 138 TZ-P0L51(KK) | BLR25 138 TZ-P0L51(KK) | Plate: 138 | | | | | | | | | |
| | 1-13/16" | 3-31/32" | 1/32" 2-5/16" | Phenolic | 700 | Roller | BLS30 152 TZ-PHN51(KK) | BLR30 152 TZ-PHN51(KK) | | | | | | | | | | |
| BLS: 3" | | | | 2-5/16" | 2-5/16" | 2-5/16" | 2-5/16" | 2-5/16" | 2-5/16" | 2-5/16" | 2-5/16" | 2-5/16" | Glass Filled Nylon | 700 | Precision Ball | BLS30 152 TZ-GFN61(KK) | BLR30 152 TZ-GFN61(KK) | Plate: 152 |
| ' | | | | | | | | | | | | | | | | | | |
| | | | | Phenolic | 900 | Roller | BMS30 152 TZ-PHN51(KK) | BMR30 152 TZ-PHN51(KK) | | | | | | | | | | |
| BMS: | 1-13/16" | 4-1/32" | 2-5/16" | Glass Filled Nylon | 1,000 | Precision Ball | BMS30 152 TZ-GFN61(KK) | BMR30 152 TZ-GFN61(KK) | Plate: 152 | | | | | | | | | |
| | | | | Urethane | 1,000 | Roller | BMS30 152 TZ-SPU51(GG) | BMR30 152 TZ-SPU51(GG) | | | | | | | | | | |

Top Plate





Braking is now elementary:

The Sure-Lok Brake is a revolutionary new mechanical brake design that easily engages with the simple push of a finger, securely locking the wheel in its place. Don't spend unnecessary time and effort tightening down a thumb-screw brake again; order your next business machine casters with Sure-Lok Brakes. To order, add [SL] to the end of your 3" swivel or rigid model number.











BDS/BDR



Features

- Sleek, low profile design
- · Easy pivoting action
- Dual ball raceways protected by dust cap
- Heat treated
- High luster chrome finish
- · Precision bearing wheels for ultimate mobility
- · Full thread guards on all 2-1/2" neoprene models

Applications

- Theatrical Equipment
- Computer Frames
- Electronic Enclosures
- Copy Machines
- Business Machines
- Medical Equipment
- Fixtures and Displays

Options

 Additional fastenings available by special order. Please contact factory for additional information and minimums.

Wheel Selection

Floor Protection¹ Non-Marking

Cushioned Ride Chemical Resistance

Durability



Neoprene Donut (2" models)

V+

V+



Neoprene Flat (2-1/2" models)



Precision Bearing



Precision Bearing

| | Nylon (2 model) | Nylon (2-1/2 model) | |
|------------|-----------------|---------------------|--|
| √ + | ✓ | ✓ | |
| √ + | √ + | √ + | |
| √ + | √ + | √ ÷ | |
| √ + | | | |
| ✓ | √ + | √ ÷ | |

¹See pages 40 for application details.

| Wheel Diameter (Inches) | Tread Width* (Inches) | Mounting Height (Inches) | Swivel Radius (Inches) | Tread Type | Bearing Type | Dynamic Load (Pounds) | Base Model Number (Add fastening code) | Fastening Selection ² |
|-------------------------------|-----------------------------|--------------------------------|------------------------------|--------------------|----------------|-----------------------------|---|-----------------------------------|
| 2" | Each wheel: | Stem: 3-3/16" | 2-1/4" | Neoprene (Donut) | Precision Ball | 300 | BDS20BC-NPR31(KK) | |
| | 1" | l Di i | 2-1/4 | Glass Filled Nylon | Precision Ball | 400 | BDS20BC-GFN31(KK) | Threaded: 741, 748, 824, 825 |
| 2-1/2" | Each wheel: | Stem: 3-3/4" | 2-1/2" | Neoprene (Flat) | Precision Ball | 300 | BDS25BC-NPR33(KK) | Plate: 142 Hollow Kingpin: 400 |
| 2-1/2 | 1" | Plate: 3-7/8" | 2-1/2 | Glass Filled Nylon | Precision Ball | 400 | BDS25BC-GFN31(KK) | U. |

²To order, include **blue** fastener code in **Base Model Number**. Example: BDS20<u>741</u>BC-NPR31(KK) ★

| • | Threaded S | Stem | | - | Top Plate |
|---|--------------------|-------------------|--------------|-------------------|-----------|
| | 741 — | 748 - | 824 - | 825 — | —— 142 — |
| | 1" ↓ UNC13 1/2" | 1-1/2" UNC13 | 1-3/4" UNC11 | 1-1/2" UNC10 3/4" | 3-5/8" |

Hollow Kingpin



Accepts 1/2" diameter bolts.



Rigid plate: change 3rd digit to "R." Example: BDR20142BC-NPR31(KK)



5/16' bolt









Omega

Features

- · Precision ball bearing wheels for smooth, quiet, and easy rollability
- Fully heat treated
- Dual ball bearing raceways
- High luster chrome or black finish
- Matching thread guards

Applications

- Furniture
- IV Poles
- Seating
- Medical Equipment
- Electronic Equipment

Options

- Brakes: Tread brake uniformly integrated into body design for smooth look and ease of activation. Add [B] to end of model.
- Bolt-In Stems: available for 403 hollow kingpin models.





Wheel Selection

| neer Gereotion | | | |
|-------------------------------|------------|------------|------------|
| | Vipor | NPR | MonoTech |
| Floor Protection ¹ | √ + | √ + | √ + |
| Non-Marking | √ + | √ + | √ ÷ |
| Durability | √ + | √ + | √ ÷ |
| Cushioned Ride | ✓ | √ + | √ ÷ |

See pages 40 for application details.

Finish Selection

Chemical Resistance







Black finish available on 3" MonoTech models; consult factory for other requirements.

MonoTech Facts

- 1. Provides ultimate floor protection and a quiet, cushioned ride.
- 2. Rolls over obstacles with ease.
- 3. Will not flat spot and is excellent on any floor type.
- 4. Rejects floor debris, including metal shavings and glass.

| Wheel Diameter (Inches) | Tread Width (Inches) | Mounting Height (Inches) | Swivel Radius (Inches) | Tread Type | Finish | Dynamic Load (Pounds) | Base Model Number (Add fastening code) | Fasten | | | | | |
|-------------------------------|----------------------------|--------------------------------|------------------------------|------------|---------------|-----------------------------|---|--------------------------|----------|-------|-----|-------------|--------------------------|
| 2" | 15/16" | 2-3/4" | 2" Brake: 2-1/2" | Neoprene | Bright Chrome | 75 | POM20BC-NPR | Threaded: Grip Ring: | | | | | |
| | | | 2-7/8" | MonoTech | Bright Chrome | 110 | POM30BC-MNT | Threaded: | | | | | |
| 3" | 15/16" | 3-7/8" | 3-7/8" | 3-7/8" | 3-7/8" | 3-7/8" | 3-7/8" | Brake: | MonoTech | Black | 110 | POM30BZ-MNT | Grip Neck: Grip Ring: |
| | | | 3-1/8" | Vipor | Bright Chrome | 120 | POM30BC-VPR33(CK) | Hollow Kin Plate: 134 | | | | | |

| Wheel Diameter (Inches) | Tread Width (Inches) | Mounting Height (Inches) | Swivel Radius (Inches) | Tread Type | Finish | Dynamic Load (Pounds) | Base Model Number (Add fastening code) | Fastening Selection ² | | | | | | |
|-------------------------------|----------------------------|--------------------------------|--------------------------------|------------|---------------|-----------------------------|---|---|--------|-------------|------------------------------|----------|-------|-----|
| 2" | 15/16" | 2-3/4" | 2" Brake: 2-1/2 " | Neoprene | Bright Chrome | 75 | POM20BC-NPR | Threaded: 507, 637, 605 Grip Ring: 223 | | | | | | |
| | | 3-7/8" | 6" 3-7/8" | " 3-7/8" | 3-7/8" | 2-7/8" | MonoTech | Bright Chrome | 110 | POM30BC-MNT | Threaded: 507, 605, 637, 748 | | | |
| 3" | 15/16" | | | | | 3-7/8" | 3-7/8" | 3-7/8" | 3-7/8" | | | MonoTech | Black | 110 |
| | | | 3-1/8" | Vipor | Bright Chrome | 120 | POM30BC-VPR33(CK) | Hollow Kingpin: 403 Plate: 134 | | | | | | |

²To order, include **blue** fastener code in **Base Model Number**. Example: POM30<u>507</u>BC-MNT

| ٠ | Threaded | Stem | | | Grip Neck | Round | Grip Ring | | | |
|---|---------------------|--------------|-----------------------------|-----------------|-----------------|-----------------|------------------|----------|----------------|------------------|
| | 507 — | 605 | 637 - | 748 | — 302 — | — 419 – | <u> </u> | <u> </u> | - 223 - | 211 |
| | 1" ↓ UNC18 5/16" | 1-1/2" UNC16 | 3/4" ⇒ ⇒ UNC16 ⇒ 3/8" | 1-1/2" UNC13 | 1-1/2" 5/16" | 1-7/8" 7/16" | 1 7/8" \\ 7/16" | 1" J 7 | /8" 7/16" | 1-7/16" 7/16" |

Socket Options


Shepherd has many solutions to help you mount your casters to your equipment quickly and easily. See pages 48-49 for more information



3" brake model









Razer (RZ)



Features

- Attractive and economical total lock brake series with matching swivel
- Polished chrome finish
- Double ball bearing swivel raceways for smooth mobility and strength
- Full metal thread guards standard (except 2" diameter models) for protection against entangling debris
- Nut and bolt axle

Applications

- Carts
- Furniture
- Store fixtures
- Institutional equipment
- Medical equipment

Options

 Total lock brake locks both wheel and swivel action simultaneously.



Wheel Selection



| | TPR Grey |
|-------------------------------|------------|
| Floor Protection ¹ | √ + |
| Non-Marking | √ + |
| Durability | ✓ |
| Cushioned Ride | ✓ |
| Chemical Resistance | ✓ |

¹See pages 40 for application details.

Available in powder coated colors. Consult factory for minimum order quantities.



| Wheel Diameter (Inches) | Tread Width (Inches) | Mounting Height (Inches) | Swivel Radius (Inches) | Tread Type | Bearing Type | Dynamic Load (Pounds) | Model Number | Total Lock Brake Base Model Number (Add fastening code) | | astening election ² |
|-------------------------------|----------------------------|---|--|------------|-----------------|-----------------------------|--------------|---|----------------|--------------------------------------|
| 2" | 3/4" | Stem: 2-3/4" Plate: 2-13/16" | 1.95" Brake: 3.23" | TPR Grey | Plain | 120 | RZ02TPN070SW | RZ02TPN070TL | Plate: TP06 | Threaded: |
| 3" | 7/8" | Stem: 3.98" Plate: 4.07" | 2.85" Brake: 3.90" | TPR Grey | Ball Bearing | 120 | RZ03TPP090SW | RZ03TPP090TL | | TS06, TS15, TS25 Grip Ring: |
| 4" | 7/8" | Stem: 4.84" Plate: 4.92" | 3.35" Brake: 4.19" | TPR Grey | Ball Bearing | 120 | RZ04TPP090SW | RZ04TPP090TL | Plate: TP05 | GR01, GR02 Hollow |
| 5" | 7/8" | Stem: 5.95" Plate: 6.04" | 3.84" Brake: 4.19" | TPR Grey | Ball Bearing | 120 | RZ05TPP090SW | RZ05TPP090TL | | Kingpin: HK04 |

²To order, include **blue** fastener code in **Base Model Number**. Example: RZ02TPN070SWTS06 **Hollow Kingpin Threaded Stem Grip Ring Top Plate GR01 TP06** - HK04 -TS06 -Bolt 1/4" 'Hole Bolt Hole 6.3mm 1" 16NC Recommended for use 2.12" with 3/8" and M10 M10 3/8" 7/16' diameter fittings. Caster comes assembled.

Features

- · Strong glass filled nylon body
- Sleek stylish design
- Full thread guards available on all thermoplastic rubber wheel models
- Nut and bolt axle

Wheel Selection

Floor Protection¹ Non-Marking Durability Cushioned Ride

Chemical Resistance

¹See pages 40 for application details.

Applications

- POP Displays
- Furniture
- Utility Carts
- Store Fixtures
- Seating

Flat Grey

Polyurethane

(TPU)

Medical Equipment

Polyurethane

(TPU)

Options

- Brake: Tread brake uniformly integrated into body design for smooth look and ease of activation. See below chart for model numbers.
- RoHS Compliant: available by special order, minimums may apply.
- Stainless Steel Components: available by special order; minimums apply.



Socket Options

Shepherd has many solutions to help you mount your casters to your equipment quickly and easily. See pages 48-49 for more information.



Connects casters to



Weldable caster



Connects casters to round tubes



Connects casters to square tubes



Connect casters to PVC pipe legs

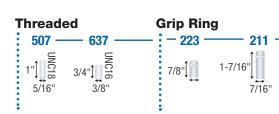


Corner brackets

| Wheel Diameter (Inches) | Width | Mounting Height (Inches) | Swivel Radius (Inches) | Tread Type | Bearing Type | Dynamic Load (Pounds) | Swivel Base Model Number (Add fastening code) | Brake Base Model Number (Add fastening code) | Fastening Selection ² |
|-------------------------------|-------|--------------------------------|------------------------------|---------------------------------|-------------------|-----------------------------|---|--|-------------------------------------|
| | 411 | 4.5.40 | 2-1/2" | Flat Black TPU Flat Grey TPU | Delrin Delrin | 120 120 | PEC30BK-TPU03(KK) PEC30GR-TPU03(GG) | PEC30BK-TPU03(KK)B PEC30GR-TPU03(GG)B | Threaded: 507, 637 |
| 3" | 1" | 4-5/16" | Brake: 3-1/8" | Donut Black Urethane | Precision Ball | 120 | PEC30BK-SKW31(KK) | PEC30BK-SKW31(KK)B | Grip Ring: 211, 223 |
| 4" | 1" | 5-3/8" | 3-1/4" | Flat Black TPU | Delrin | 125 | PEC40BK-TPU03(KK) | PEC40BK-TPU03(KK)B | Threaded: 507, 637 |
| 7 | ' | 3 3/0 | Brake: 3-13/16" | Flat Grey TPU | Delrin | 125 | PEC40GR-TPU03(GG) | PEC40GR-TPU03(GG)B | Grip Ring: 211, 223 |

Polyurethane

²To order, include **blue** fastener code in **Base Model Number**. Example: PEC30<u>507</u>BK-TPU03(KK)









Features

- · Integrated thread guard design on caster body plus additional wheel thread guards
- Nylon body construction
- · Riveted axle
- Non-marking resilient rounded tread Performa rubber wheels

Applications

- Fixtures
- Furniture
- Office Equipment
- Laboratory Equipment
- IV Stands
- Mobile Computer Stands
- Medical Equipment

Options

- Additional fastenings available by special order; please consult factory.
- · Additional colors available by special order; please consult factory.

Wheel Selection



| Performa | Rubber |
|----------|---------|
| Ullullia | ITUDDOI |

| Floor Protection | √ + |
|---------------------|------------|
| Non-Marking | √ + |
| Durability | √ + |
| Quiet/Cushion Roll | √ + |
| Chemical Resistance | √ + |

Performa Rubber Facts

- Quiet rolling
 Non-marking floor p
 Rejects floor debris 2. Non-marking floor protection

| Whe Diame (Inche | | Mounting Height (Inches) | Radius | Tread Type | Dynamic Load (Pounds) | Swivel Base Model Number (Add fastening code) | Face Brake Base Model Number (Add fastening code) | Fastening Selection* |
|------------------------|-------------|--------------------------------|--------|-----------------|-----------------------------|--|---|---|
| 3-1/8 | " 1" | 4-9/32" | 3-3/4" | Performa Rubber | 140 | OP-03PRN-100-SW | OP-03PRN-100-FB | Threaded: TS06 Grip Ring: GR01, GR02 |

*To order, include **blue** fastener code in **Base Model Number**. Example: OP-03PRN-100-SW-TS06

Threaded Grip Ring TS06 -— GR01

GR02

Free swivel model





Genesis

Clean • Quiet • Effortless

Features

- Sealed precision bearings in swivel and wheel provide quiet, effortless mobility
- Soft (65A), non-marking MonoTech wheels reject debris and are excellent on both carpet and hard floors
- Strong protective body conceals components for easy cleaning
- Integrated thread guards protect wheels from entangling debris

Applications

- Computer Carts
- Laboratory Equipment
- Audio/Video Carts
- Electronic Equipment
- Medical Carts
- Monitoring Equipment Stands
- IV Poles

Options

- Integrated Tread Brake: Available on all models.
- **Central Locking** Total Lock Brake available by special order; contact factory for details.
- Custom Colors available by special order; contact factory for minimums.
- Additional Fastenings: Does your application require a metric or special fastening? Please contact us for minimums and availability.



Wheel Selection

Chemical Resistance

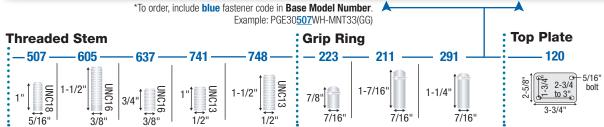


| | MonoTech |
|--------------------|------------|
| Floor Protection | √ ÷ |
| Non-Marking | √ + |
| Durability | √ + |
| Quiet/Cushion Roll | √ + |

MonoTech Facts

- 1. Provides ultimate floor protection and a quiet, cushioned ride.
- 2. Rolls over obstacles with ease.
- 3. Will not flat spot and is excellent on any floor type.
- 4. Rejects floor debris, including metal shavings and glass.

| | Width | Height | Radius | Tread Type | Finish | Dynamic Load (Pounds) | Swivel Base Model Number (Add fastening code) | Tread Brake Model Number (Add fastening code) | Fastening Selection* | | | | | | | | | | | | | | | | | |
|----|----------------------|--------------------------|--------------------------------------|--|---|--|---|--|----------------------|----------|-------|-----|-------------------|--------------------|------------|--|--|--|--|--------|----------|------|-----|-------------------|--------------------|----------------|
| | | | 2-15/16" | MonoTech | White | 110 | PGE30WH-MNT33(GG) | PGE30WH-MNT33(GG)B | Threaded: | | | | | | | | | | | | | | | | | |
| 3" | 1" | 4" | Brake: | MonoTech | Grey | 110 | PGE30GR-MNT33(GG) | PGE30GR-MNT33(GG)B | 507, 605, 637, 748 | | | | | | | | | | | | | | | | | |
| | | | 3-3/4" | MonoTech | Black | 110 | PGE30BK-MNT33(KK) | PGE30BK-MNT33(KK)B | Grip Ring: 223, 211 | | | | | | | | | | | | | | | | | |
| | | Stem: | 3-3/4" | MonoTech | White | 225 | PGE40WH-MNT63(GG) | PGE40WH-MNT63(GG)B | Threaded: 741, 748 | | | | | | | | | | | | | | | | | |
| 4" | 1-1/4" | | | | | 5-3/8" Plate: 5-5/8" | Plate: | | | | | | | | | | | | | Brake. | MonoTech | Grey | 225 | PGE40GR-MNT63(GG) | PGE40GR-MNT63(GG)B | Grip Ring: 291 |
| | | | | | | | | | 4-1/8" | MonoTech | Black | 225 | PGE40BK-MNT63(KK) | PGE40BK-MNT63(KK)B | Plate: 120 | | | | | | | | | | | |
| | Oiameter (Inches) | Diameter (Inches) 3" 1" | 3" 1" 4" Stem: 5-3/8" Plate: | Diameter (Inches) Width (Inches) Height (Inches) Radius (Inches) | Diameter (Inches) Width (Inches) Height (Inches) Radius (Inches) Tread Type | Diameter (Inches) Width (Inches) Height (Inches) Radius (Inches) Tread Type Finish | Diameter (Inches) Width (Inches) Height (Inches) Radius (Inches) Tread Type Finish (Pounds) | 1 | 1 | | | | | | | | | | | | | | | | | |



Socket Options

Shepherd has many solutions to help you mount your casters to your equipment quickly and easily. See pages 48-49 for more information.





















Nylon



Features

- Maintenance free
- Sealed precision bearing raceway, smooth and quiet
- Wheels feature sealed precision ball bearings and full thread guards
- Resistance to most chemicals
- Zinc plated top plate
- Recessed axle with plastic cap covers

Applications

- Laboratory Equipment
- IV Stands
- Mobile Computer Stands
- Medical Equipment
- Medical Furniture

Options

- Total Lock Brake models lock both swivel and wheel
- Directional lock models lock swivel only (helps with steering)
- Additional fastenings available by special order; please consult factory.
- Additional colors available by special order; please consult factory.

Wheel Selection





Custom Colors Available

Next Generation Stainless:

304 stainless steel top plates and components for better corrosion protection. Change NG to **NS** in chart at right.



Next Generation Antistatic:

Helps minimize the risk of electrostatic discharge. Change NG to **NA** in chart at right.



Next Generation Non-Magnetic: Components are made of non-magnetic plastic


made of non-magnetic plastic and metals. Change NG to **NM** in chart at right.



www.shepherdcasters.com

| Wheel Diameter (Inches) | eter Width Height Radius | | Swivel Radius (Inches) | Tread Type | Wheel Bearing | Dynamic Load (Pounds) | Swivel Base Model Number (Add fastening code) | Total Lock Model Number (Add fastening code) | Fastening Selection* | |
|-------------------------------|--------------------------|-------------------------|------------------------------|--------------------|----------------|-----------------------------|---|--|---|--|
| | | Stem: 4-7/32" | 2-13/16" | QuikStart TPR | Precision Ball | 200 | NG-03QDPSW | NG-03QDPTL | | |
| 3" | 1-1/4" | 4-7/32 Plate: | Brake: | QuikStart TPR | Plain | 200 | NG-03QDOSW | NG-03QDOTL | | |
| | | 4-1/4" | 3-3/4" | Anti-Microbial TPR | Precision Ball | 200 | NG-03AMPSW | NG-03AMPTL | Threaded: TS02, TS03, | |
| 4" | 1-1/4" | Stem: 5-13/32" | 3-7/16" | QuikStart TPR | Precision Ball | 275 | NG-04QDPSW | NG-04QDPTL | TS05, TS21, TS22 Hollow Kingpin: | |
| " | Pla | Plate: 5-3/4" | Brake: 4-7/16" | Anti-Microbial TPR | Precision Ball | 275 | NG-04AMPSW | NG-04AMPTL | HKU1 (Unas- sembled), HK01 | |
| | | Stem: | 4" | Santoprene | Precision Ball | 260 | NG-05RPPSW | NG-05RPPTL | (Assembled) Grip Ring: GR01, GR02, GR04, | |
| 5" | 1-1/4" | 6-1/2" Plate: | Brake: | QuikStart TPR | Precision Ball | 300 | NG-05QDPSW | NG-05QDPTL | | |
| | | 6-7/8" | 4-7/16" | Anti-Microbial TPR | Precision Ball | 300 | NG-05AMPSW | NG-05AMPTL | GR05, GR07, | |
| | | Stem: | | QuikStart TPR | Precision Ball | 300 | NG-06QDPSW | NG-06QDPTL | GR09, GR10 Plate: TP01 | |
| 6" | 1-1/4" | 7-1/2" Plate: : | All: 4-9/16" | QuikStart TPR | Plain | 300 | NG-06QDOSW | NG-06QDOTL | riate. II UI | |
| | | 7-11/16" | , ., | Anti-Microbial TPR | Precision Ball | 300 | NG-06AMPSW | NG-06AMPTL | | |

*To order, include **blue** fastener code in **Base Model Number**. Example: NG-03QDP-125-SW-<u>TS02</u>





Rigid plate model available for 3", 5" and 6" diameter wheels. Change SW to **RG**. Example: NG-03QDP-125-**RG**-TS02



Rigid brake model available on 5" models. Change TL to **RB**. Example: NG-03QDP-125-**RB**-TS02

Optional round, square and expanding adapter stems along with many **other fastening** selections are available. Consult factory

Total Lock brakes lock wheel and swivel (see chart)



Direction lock brakes lock swivel only for easier steering. Change TL to DL in chart above. Example: NG-05QDP-125-DL-TP01







Ball Metal Tread



Features

- Industry leading selection and overall value
- Fast deliveries for any order quantity
- Self-lubricating acetyl resin bearing
- No exposed axle

Applications

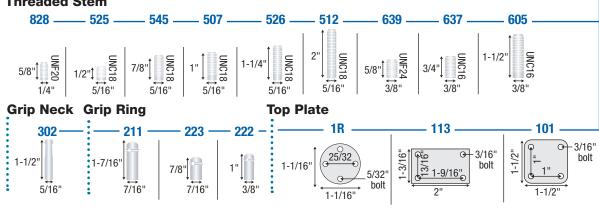
- Store Fixtures
- Furniture
- Office Equipment
- Medical Equipment

Options

- Brake 2-1/2" diameter models.
- Tred-Gard® cover protects tread from scratches during manufacturing and shipping. To order add [-T] to end of Part Number. Available for 2" and 2-1/2" models. For field installable Tred-Gards order 001391 for 2" and 001550 for 2-1/2" models.

| Wheel Diameter (Inches) | Mounting Height (Inches) | Swivel Radius (Inches) | Finish Type | Dynamic Load (Pounds) | (Add fastening | Brake Model # (Add fastening code) | Fastening Selection* |
|--------------------------------|--------------------------------------|------------------------------|-------------------|-----------------------------|----------------|--|---|
| | Thread: 2-13/16" | 1-7/8" | Bright Brass | 100 | PPL25BB | PPL25BB-B | Threaded: 512, 525, 526, 545, 605, 637, 639 |
| 2-1/2" Planet | Grip Ring/Grip Neck: 2-11/16" | Brake: 2-5/16" | Bright Chrome | 100 | PPL25BC | PPL25BC-B | Grip Neck: 302 Grip Ring: 211, 222, 223 |
| | Plate: 3" | 2-5/16 | Windsor Antique | 100 | PPL25WA | PPL25WA-B | ' ' ' |
| *To order, i Threade | nclude blue fastener co | de in Base M | odel Number. Exan | nple: PST15 | 0525BB | A | |
| 828 – | 525 | 545 —— | 507 52 | 6 —— | 512 63 | 39 637 . | 605 |
| | | | | | 1 | 1 | 1 |















Special colors such as satin chrome and others available - consult factory for MOO.

Socket Options

Shepherd has many solutions to help you mount your casters to your equipment quickly and easily. See pages 48-49 for more information.











Features

- Industry leading selection and overall value
- Fast deliveries for any order quantity
- Self-lubricating acetyl resin bearing
- No exposed axle
- Rubber tread; Urethane for 1-9/16" diameter models

Applications

- Store Fixtures
- Furniture
- Office Equipment
- Medical Equipment

Options

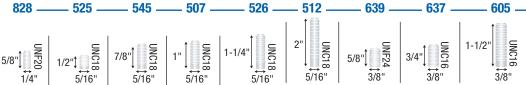
- Brake: 3" diameter models only.
- Unfinished available
- Locking Pin: Available on 3" non-brake unfinished models. To order change "PSN" to "PNL" in Model Number.

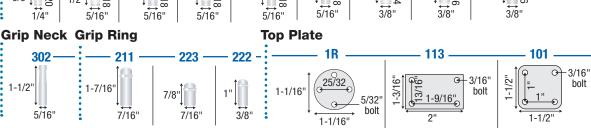




| Wheel Diameter (Inches) | Mounting Height (Inches) | Swivel Radius (Inches) | Finish Type | Dynamic Load (Pounds) | (Add fastening | Brake Model # (Add fastening code) | Fastening Selection* |
|-------------------------------|--------------------------------|------------------------------|-----------------|-----------------------------|----------------|--|---|
| | Thread: 3" | 2-1/16" | Bright Brass | 100 | PSN30BB | PSN30BB-B | Threaded: 512, 525, 526, 545, 605, 637, 639 |
| 3" Saturn | Grip Ring/Grip Neck: 2-7/8" | Brake: | Bright Chrome | 100 | PSN30BC | PSN30BC-B | Grip Neck: 302 Grip Ring: 211, 222, 223 |
| | Plate: 3-3/16" | 2-5/16" | Windsor Antique | 100 | PSN30WA | PSN30WA-B | Plate: 101, 113 |

*To order, include **blue** fastener code in **Base Model Number**. Example: PCM40<u>525</u>BB 太 **Threaded Stem**





Socket Options

Shepherd has many solutions to help you mount your casters to your equipment quickly and easily. See pages 48-49 for more information

















Special colors such as satin chrome and others available - consult factory for MOQ.



Baron



Features

- Double ball bearing raceways
- Octagon washer on threaded stem for easy installation
- 2" model is heat treated

Applications

- Store Fixtures
- Furniture
- Office Equipment
- Medical Equipment

Options

 RoHS compliant zinc finish available by special order; please consult factory for details.

Wheel Selection





1-5/8" Spherical Soft Rubber

2" Spherical Polyolefin

| | Wheel Diameter (Inches) | Mounting Height (Inches) | Swivel Radius (Inches) | Tread Material | Finish Type | Dynamic Load (Pounds) | Base Model # (Add fastening code) | Fastening Selection* |
|---|-------------------------------|--------------------------------|------------------------------|-------------------------|-----------------|-----------------------------|---|--|
| ĺ | 4.5.00 | 0 5/46" | 4 0/411 | Spherical Soft | Metalized Brass | 70 | PBH16MB-3RD | Threaded: 532, 507 Grip Neck: 302 |
| | 1-5/8" | 2-5/16" | 1-3/4" | Rubber | Windsor Antique | 70 | PBH16WA-3RD | Grip Ring: 223, 211 Plate: 113 |
| ſ | | | | | Bright Chrome | 80 | PBH20BC-3ED | Threaded: 532, 507, 634, 605 |
| | 2" | 2-5/8" | 2-1/4" | Spherical Polyolefin | Metalized Brass | 80 | PBH20MB-3ED | Grip Neck: 302 Grip Ring: 222, 223, 211 |
| | | | | | Windsor Antique | 80 | PBH20WA-3ED | Plate: 113 |

*To order, include **blue** fastener code in **Base Model Number**. Example:PBH16507MB-3RD

Threaded Grip Ring Top Plate Grip Neck 507 — 605 – - 302 **- 634** 222 --- 223 -- 211 3/16" 1-1/2" 3/8" 5/16"

Finish Options



Metalized Brass



Windsor Antique



Bright Chrome

Socket Options

Shepherd has many solutions to help you mount your casters to your equipment quickly and easily. See pages 48-49 for more information.





wood







Weldable caster mount



Connects casters to square tubes





brackets





Softech



Features

- Soft 70-75/A durometer tread constructed of high-tech thermoplastic elastomer
- High load ratings
- Quiet mobility
- Riveted axle for positive wheel retention
- Floor protective and non-marking

Applications

- Store Fixtures
- Electronic Equipment
- Audio/Visual Equipment
- Furniture
- Medical Equipment

Options

• Brake available for all models; see chart for ordering details.



Finish Options



Black







Grey

Special Feature Selection

Softech EZ-Clean

Innovative design allows you to remove the axle caps so you can disassemble a nut and bolt axle to clean the caster from any entangling debris. Ideal for shower chair applications and other applications requiring frequent cleaning to prolong caster life. Minimum order quantities may apply.



Socket Options



Metal T

nut

equipment quickly and easily. See pages 48-49 for more information.



Connects casters to wood

Weldable

caster

mount







Connect casters to PVC pipe legs



Connect casters to threaded pipes



Corner brackets

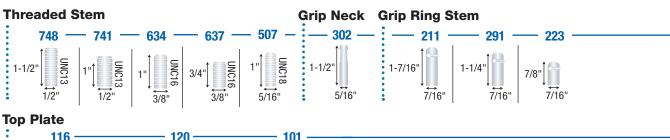
Softech continues next page

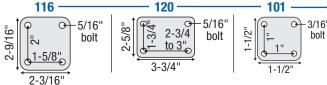
Softech

Continued from previous page

| Wheel Diameter (mm) | Mounting Height (Inches) | Swivel Radius (Inches) | Tread Material | Finish Type | Dynamic Load (Pounds) | (Add fastening | Brake Base Model # (Add fastening code) | Fastening Selection* | |
|---------------------------|---|------------------------------|----------------------------|---------------------------|-----------------------------|----------------|---|--|--|
| F0 | Stem: 2-1/4" | 1-13/16" | Thermoplastic | Black Body/Black Tread | 75 | PSF50BK | PSF50BK-B | Threaded: 507, 637, 634, 651 Grip Neck: 302 | |
| 50mm | Plate: 2-3/8" | Brake: 2-3/8" | Elastomer | Grey Body/Dark Grey Tread | 75 | PSF50GR | PSF50GR-B | Grip Ring: 223, 211, 273, 202 Plate: 101 | |
| 60mm | Stem: 2-5/8" | 2-1/16" | Thermoplastic | Black Body/Black Tread | 100 | PSF60BK | PSF60BK-B | Threaded: 507, 637, 634, 651 Grip Neck: 302 | |
| OUIIIIII | Plate: 2-3/4" | Brake: 2-1/2" | Elastomer | Grey Body/Dark Grey Tread | 100 | PSF60GR | PSF60GR-B | Grip Ring: 223, 211, 273, 202 Plate: 101 | |
| | Threaded: 3-1/4" | 2-1/2" | Thermonlectic | Black Body/Black Tread | 165 | PSF75BK | PSF75BK-B | Threaded: 507, 637, 634, 741, 748, 651 Grip Neck: 302 | |
| 75mm | Grip Neck/Ring: 3-3/16" Plate: 3-1/2" | Brake: 3-3/16" | Thermoplastic Elastomer | Grey Body/Dark Grey Tread | 165 | PSF75GR | PSF75GR-B | Grip Ring: 223, 291, 211, 273, 202 Plate: 101, 116, 120 | |
| 100 | Threaded: 4-3/8" | 3-5/8" | Thermoplastic | Black Body/Black Tread | 225 | PSF100BK | PSF100BK-B | Threaded: 637, 634, 741, 748 | |
| 100mm | Grip Ring: 4-5/16" Plate: 4-5/8" | Brake: 4-1/2" | Elastomer | Grey Body/Dark Grey Tread | 225 | PSF100GR | PSF100GR-B | Grip Ring: 223, 291, 211 Plate: 116, 120 | |
| 10Emm | Threaded: 5-7/16" | 4-1/2" | Thermoplastic | Black Body/Black Tread | 225 | PSF125BK | PSF125BK-B | Threaded: 741,748 | |
| 125mm | Grip Ring: 5-5/16" Plate: 5-5/8" | Brake: 5-1/8" | Elastomer | Grey Body/Dark Grey Tread | 225 | PSF125GR | PSF125GR-B | Grip Ring: 291, 211 Plate: 116, 120 | |

*To order, include **blue** fastener code in **Base Model Number**. Example: PSF50<u>507</u>BK















Ultima Nylon



RoHS Environmentally friendly (Consult factory)

Features

- Contemporary design
- · Choice of nylon or urethane wheel (see next page for Urethane)
- Riveted axle for positive wheel retention on all except for 50mm and 60mm models for added durability

Applications

- Store Fixtures
- Utility Carts
- Furniture
- Office Equipment
- Medical Equipment

Options

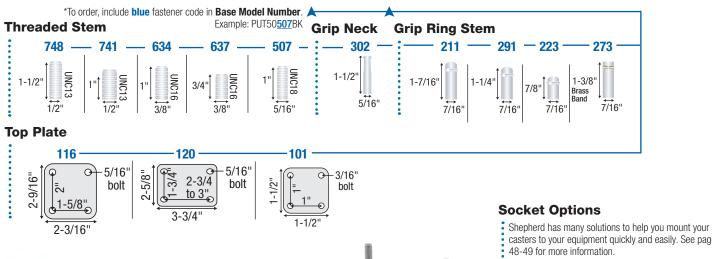
· Brake available for all models.







| | | | | | | - | |
|---------------------------|---|------------------------------|-------------------|-----------------------------|---|--|---|
| Wheel Diameter (mm) | Mounting Height (Inches) | Swivel Radius (Inches) | Tread Material | Dynamic Load (Pounds) | Base Model # (Add fastening code) | Brake Model # (Add fastening code) | Fastening Selection* |
| 50mm | Stem: 2-1/4" Plate: 2-3/8" | 1-13/16" Brake: 2-3/8" | Nylon | 75 | PUT50BK | PUT50BK-B | Threaded: 507, 637, 634 Grip Neck: 302 |
| 60mm | Stem: 2-5/8" Plate: 2-3/4" | 2-1/16" Brake: 2-1/2" | Nylon | 100 | PUT60BK | PUT60BK-B | Grip Ring: 223, 211, 273 Plate: 101 |
| 75mm | Stem: 3-1/4" Plate: 3-1/2" | 2-1/2" Brake: 3-3/16" | Nylon | 165 | PUT75BK | PUT75BK-B | Threaded: 507, 637, 634, 741, 748 Grip Neck: 302 Grip Ring: 223, 211, 291 Plate: 101, 116, 120 |
| 100mm | Thread: 4-3/8" Grip Ring: 4-5/16" Plate: 4-5/8" | 3-5/8" Brake: 4-1/2" | Nylon | 175 | PUT100BK | PUT100BK-B | Threaded: 637, 634, 741, 748 Grip Ring: 223, 291, 211 Plate: 116, 120 |
| 125mm | Thread: 5-7/16" Grip Ring: 5-5/16" Plate: 5-5/8" | 4-1/2" Brake: 5-1/8" | Nylon | 180 | PUT125BK | PUT125BK-B | Threaded: 741, 748 Grip Ring: 291, 211 Plate: 116, 120 |





casters to your equipment quickly and easily. See pages











Ultima Urethane

Features

- Contemporary design
- Urethane wheels provide added floor protection (see previous page for Nylon models).
- Riveted axle for positive wheel retention on all urethane models for added durability and caster life

Applications

- Store Fixtures
- Utility Carts
- Furniture
- Office Equipment
- Medical Equipment

Options

Brake available for all models.

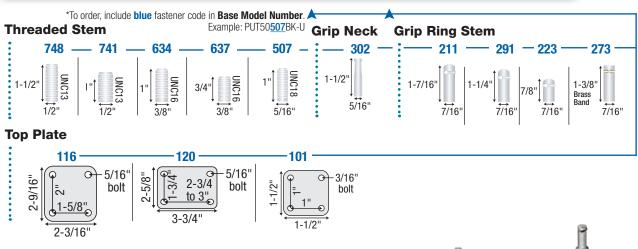




| | L | |
|--|---|---|
| | 0 | |
| | | ۱ |



| | | | | | | _ | |
|--|---|------------------------------|-------------------|-----------------------------|---|--|---|
| Wheel Mounting Diameter Height (mm) (Inches) | | Swivel Radius (Inches) | Tread Material | Dynamic Load (Pounds) | Base Model # (Add fastening code) | Brake Model # (Add fastening code) | Fastening Selection* |
| 50mm | Stem: 2-1/4" Plate: 2-3/8" | 1-13/16" Brake: 2-3/8" | Urethane | 75 | PUT50BK-U | PUT50BK-BU | Threaded: 507, 637, 634 Grip Neck: 302 |
| 60mm | Stem: 2-5/8" Plate: 2-3/4" | 2-1/16" Brake: 2-1/2" | Urethane | 100 | PUT60BK-U | PUT60BK-BU | Grip Ring: 223, 211, 273 Plate: 101 |
| 75mm | Stem: 3-1/4" Plate: 3-1/2" | 2-1/2" Brake: 3-3/16" | Urethane | 165 | PUT75BK-U | PUT75BK-BU | Threaded: 507, 637, 634, 741, 748 Grip Neck: 302 Grip Ring: 223, 211, 291 Plate: 101, 116, 120 |
| 100mm | Thread: 4-3/8" Grip Ring: 4-5/16" Plate: 4-5/8" | 3-5/8" Brake: 4-1/2" | Urethane | 175 | PUT100BK-U | PUT100BK-BU | Threaded: 637, 634, 741, 748 |
| 125mm | Thread: 5-7/16" Grip Ring: 5-5/16" Plate: 5-5/8" | 4-1/2" Brake: 5-1/8" | Urethane | 180 | PUT125BK-U | PUT125BK-BU | Threaded: 741, 748 Grip Ring: 291, 211 Plate: 116, 120 |



Socket Options

Shepherd has many solutions to help you mount your casters to your equipment quickly and easily. See pages 48-49 for more information.







Pacer Hooded



Features

- Fast deliveries for any order quantity
- Zinc die-cast body and hood
- Concealed axle

Applications

- Store Fixtures
- Seating
- Electronic Equipment
- Office Equipment

Options

- Brake available on 50mm nylon tread models only.
- Urethane Wheel available for added floor protection; to order, insert [-U] at the end of model number. Not available on brake models.
- Unhooded Pilot version available; consult factory.

Finish Selection



Bright Chrome

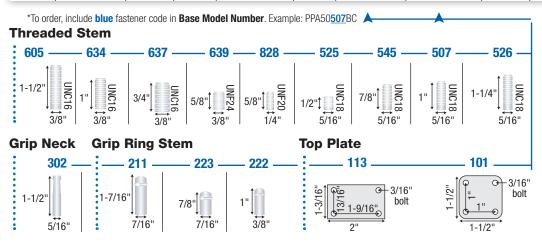


Flat Black



Windsor Antique

| Wheel Diameter (mm) | Mounting Height (Inches) | Swivel Radius (Inches) | Tread Material | Finish Type | Dynamic Load (Pounds) | (Add fastening | Brake Model # (Add fastening code) | Fastening Selection* |
|---------------------------|--------------------------------|------------------------------|-------------------|-----------------|-----------------------------|----------------|--|---|
| | Threaded: 2-1/2" | 1-3/4" | | Bright Chrome | 75 | PPA50BC | PPA50BC-B | Threaded: 507, 525, 605, 634, 637, 639, 828 |
| 50mm | Grip Ring/Neck: 2-3/8" | Brake: 2-7/16" | Nylon | Flat Black | 75 | PPA50FB | PPA50FB-B | Grip Neck: 302 Grip Ring: 211, 222, 223 |
| | Plate: 2-11/16" | 2-1/10 | | Windsor Antique | 75 | PPA50WA | PPA50WA-B | Plate: 101, 113 |
| | Threaded: 2-7/8" | | | Bright Chrome | 100 | PPA60BC | - | Threaded: 525, 526, 545, 605, 637, 639 |
| 60mm | Grip Ring/Neck: 2-3/4" | 2-3/16" | Nylon | Flat Black | 100 | PPA60FB | - | Grip Neck: 302 |
| | Plate: 3-1/16" | | | Windsor Antique | 100 | PPA60WA | - | Grip Ring: 211, 222, 223 Plate: 101, 113 |





Special colors such as satin chrome and others available - consult factory for MOQ.



Unhooded Pilot version also available. Change **PPA** to **PPB**. Also available in urethane wheels for extra floor protection; add **-U** to end of model number.

Socket Options

Shepherd has many solutions to help you mount your casters to your equipment quickly and easily. See pages 48-49 for more information.











Source II Hooded

Features

- Designed for economical twin wheel mobility solutions
- All nylon construction
- Steel axle and fastening

Applications

- Store Fixtures
- Furniture
- Display Units
- Utility Carts
- Office Equipment
- Medical Equipment

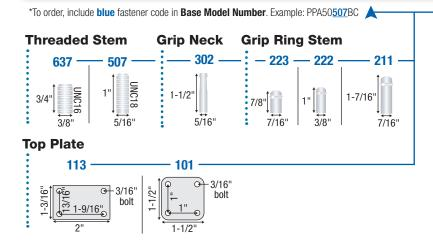
Options

 Brake available on all models.





| Wheel Diameter (mm) | Mounting Height (Inches) | Swivel Radius (Inches) | Tread Material | Finish Type | Dynamic Load (Pounds) | Base Model # (Add fastening code) | Brake Model # (Add fastening code) | Fastening Selection* |
|---------------------------|---|--------------------------------|-------------------|-------------|-----------------------------|--------------------------------------|---------------------------------------|---|
| 40mm | Stem: 2" Plate: 2-1/4" | 1-11/16" Brake: 1-15/16" | Nylon | Black | 40 | PTW40BK | PTW40BK-B | Threaded: 637, 507 Grip Neck: 302 Grip Ring: 223 Plate: 101, 113 |
| 50mm | Stem: 2-3/8" Plate: 2-5/8" | 2" Brake: 2-7/16" | Nylon | Black | 75 | PTW50BK | PTW50BK-B | Threaded: 637, 507 Grip Neck: 302 Grip Ring: 223, 222, 211 Plate: 101, 113 |
| 60mm | Stem: 2-3/4" Plate: 3" | 2-1/4" Brake: 2-7/8" | Nylon | Black | 100 | PTW60BK | PTW60BK-B | Threaded: 637, 507 Grip Neck: 302 Grip Ring: 223, 211 Plate: 101, 113 |



Socket Options

Shepherd has many solutions to help you mount your casters to your equipment quickly and easily. See pages 48-49 for more information





















Chair Caster



Features

- Constructed of injection-molded engineering grade nylon
- Nylon tread for carpeting and urethane for hard floors

Applications

- Seating
- Medical Equipment

Options

• 1-1/2" or 1-3/4" pivot boss sizes

| Wheel Diameter (mm) | Mounting Height (Inches) | Swivel Radius (Inches) | Pivot Boss Diameter (Inches) | Tread Material | Dynamic Load (Pounds) | Model # | Fastening Selection | |
|---------------------------|--------------------------------|------------------------------|------------------------------------|-------------------|-----------------------------|-------------|------------------------|--|
| | 2-1/4" | 2-9/16" | 1-1/2" | Nylon | 75 | PHT5558BK | | |
| 55mm | 2-1/8" | 2-9/16" | 1-3/4" | Nylon | 75 | PHG5558BK | Grip Ring: 58 | |
| SSIIIIII | 2-1/4" | 2-9/16" | 1-1/2" | Urethane | 75 | PHT5558BK-U | urip nilig. 56 | |
| | 2-1/8" | 2-9/16" | 1-3/4" | Urethane | 75 | PHG5558BK-U | | |



Pivot boss diameter



Wheel Options





Twin-Med Grey

Features

- Undercover protection
- Designed to protects axle/ bearing areas from hair/ water
- Wheels feature precision ball bearings for quieter smoother operation
- Softer quieter TPR tread design
- Double ball bearing located in the swivel raceway on 4" models
- 5" models feature a sealed precision bearing in the swivel raceway
- Wheels have easy rollability

Applications

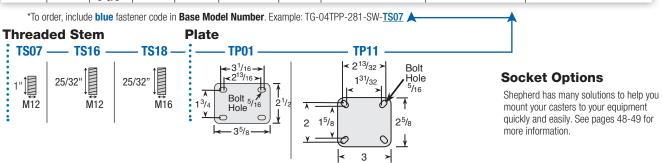
- Diagnostic Equipment
- Electronic Equipment
- Patient Aids
- Patient Lifts
- · Nursing Home Beds
- Medical Carts

Options

- Total Lock models lock both the wheel and swivel
- Directional Lock (locks swivel) models are available.
 Please consult factory.
- Antistatic
 models
 available; consult factory
 for details.



| Wheel Diameter (Inches) | Tread Width (Inches) | Mounting Height (Inches) | Swivel Radius (Inches) | Tread Material | Wheel Bearing | Dynamic Load (Pounds) | Base Model # (Add fastening code) | Total Lock Brake Model # (Add fastening code) | Fastening Selection* |
|-------------------------------|----------------------------|--------------------------------------|------------------------------|-------------------|------------------|-----------------------------|--------------------------------------|---|----------------------------|
| 4" | 2-39/64" | Stem: 5" Plate: 5-3/8" | 3-1/8" | TPR | Precision Ball | 220 | TG-04TPP-281-SW | TG-04TPP-281-TL | Threaded: TS07, TS16, TS18 |
| 5" | 3" | Stem: 6" Plate: 6-3/8" | 4" | TPR | Precision Ball | 246 | TG-05TPP-281-SW | TG-05TPP-281-TL | Plate: TP01, TP11 |







GRX High Performance

Features

- Non marking TPU wheels provide excellent floor protection
- Strong Polyamide nylon body and brake
- Available in a multitude of colors
- Optional Antimicrobial, conductive, stainless Steel and MRI options
- Metric and Imperial fitting options
- 100-125mm sizes offer precision swivel and precision wheel bearings and full Total Lock
- 30-75mm sizes offer wheel brake with blind hole swivel design

Applications

- Healthcare, home or office furniture
- Industrial and healthcare seating
- Medical carts
- Bassinets
- Store fixtures

Options

- Total Lock Brake: (locks both swivel and wheels) available on 75mm, 100mm, and 125mm models. Brake lever is integrated into body design for clean lines.
- Standard Tread Lock Brake: (locks wheels only) available on 65mm.
- Tread Covers: (Consult Shepherd)



• Additional Fastenings: Consult factory



Color Options



GG Gray caster/ dark grey tread



WG White caster/ dark grey tread



BG Black caster/ dark grey tread



Other colors available with MOQ.

Caster Sizes



GRX30PYOSW-TS53-BG **30mm**



GRX38PYOSW-TS53-BG **38mm**



50mm



GRX65PYOTB-TGR01-GG **65mm**



GRX75PYOTB-TP20-BG **75mm**



100mm



GRX125PYOSW-GR01-GG **125mm**

www.shepherdcasters.com

| Wheel Diameter | Mounting Height | Configuration Type | Wheel Bearing | Swivel Radius | Dynamic Load | Base Foot- print | Add Color Code and Fastening Code | Fitting Options | |
|-------------------|---|-----------------------|----------------|------------------|-----------------|------------------------|--------------------------------------|--|--|
| 20 | 34mm thread; 30mm grip ring; | Swivel | Plain Bore | 35mm | 40kg | 40mm | GRX30PYOSW | Plate: TP07, TP19; Threaded Stem: | |
| 30mm | 30mm grip ring; 38mm plates and U bracket | Wheel Brake | Plain Bore | 42mm | 40kg | 40mm | GRX30PYOTB | TS53, TS54 | |
| 20 | 45mm thread; 41mm grip ring; | Swivel | Plain Bore | 39mm | 60kg | 46mm | GRX38PY0SW | Plate: TP07, TP19, TP20, TP21; Threaded Stem: TS15, TS16, TS52, | |
| 38mm | 52mm TP21, 48mm other plates | Wheel Brake | Plain Bore | 47.5mm | 60kg | 46mm | GRX38PY0TB | TS34, TS53, TS54, TS55; Grip Ring Stem: GR01, GR20 | |
| F0 | 58mm thread; | Swivel | Plain Bore | 47.5mm | 40kg | 53mm | GRX50PY0SW | Plate: TP07, TP20; Threaded Stem: TS15, TS16, TS34, TS52, TS54, | |
| 50mm | 55mm grip ring; 62mm plates | Wheel Brake | Plain Bore | 65mm | 35kg | 53mm | GRX50PY0TB | TS55; U Bracket: UB01, UB02; Grip Ring Stem: GR01 | |
| 65mm | 73.5mm threaded; 69.5 | Swivel | Plain Bore | 58mm | 50kg | 53mm | GRX65PY0SW | Plate: TP07, TP20; Threaded Stem: TS02, TS15, TS24, TS51, TS16; Grip | |
| OSIIIII | grip ring; 74.5mm plates | Wheel Brake | Plain Bore | 76mm | 50kg | 53mm | GRX65PYOTB | Ring Stem: GR01, GR02 | |
| | 86.5mm | Swivel | Plain Bore | 65mm | 75kg | 54mm | GRX75PY0SW | Distant TD00 TD04 Three ded Oleme | |
| 75mm | threaded;83.5 grip ring; 88.5mm TP20, | Wheel Brake | Plain Bore | 84mm | 75kg | 54mm | GRX75PYO_TB | Plate: TP20, TP21; Threaded Stem: TS02, TS15, TS16, TS24, TS34; Grip Ring Stem: GR01, GR02 | |
| | 91mm TP21 | Total Lock | Plain Bore | 84mm | 75kg | 54mm | GRX75PY0TL | ning Stein. and I, and 2 | |
| 100mm | 120.5mm threaded; 117.5 | Swivel | Precision Ball | 89mm | 100kg | 57mm | GRX100PYPSW | Plate: TP21, TP21HD; Threaded | |
| IUUIIIII | grip ring; 124mm TP21; 127mm TP21HD | Total Lock | Precision Ball | 111mm | 100kg | 57mm | GRX100PYPTL | Stem: TS02, TS15, TS16, TS24; Grip Ring Stem: GR01, GR02 | |
| 125mm | 146.5mm threaded; | Swivel | Precision Ball | 109mm | 100kg | 67mm | GRX125PYPSW | Plate: TP21HD; Threaded Stem: TS02, TS15, TS16, TS24; Grip Ring | |
| 123111111 | 143.5mm grip ring; 153mm plate | Total Lock | Precision Ball | 134mm | 100kg | 67mm | GRX125PYPTL | Stem: GR02 | |

*To order, include **blue** fastener code in **Base Model Number**. Example: GRX03PYS0W-<u>TS07</u>-GG

Grip Ring Stems

Plates TP07 TP19 TP20 TP21 TP21HD

MM MM MM MM MM 4.7mm Attaching Bolt <38→ 4.5mm Attaching Bolt 6mm Attaching Bolt <42→ **28**→ -55 -55-5mm Attaching <32≯ |_28 24.5 **←**42− <42→ 19 **40** < 40 > 28 32 42 **^1**9 28 40 42 55 40 42 55 Note: TP21HD is 3mm

Threaded Stems



| TS02 | 1/2"-13NC x 1" |
|-------------|--------------------|
| TS15 | M10 x 1.50p X 15mm |
| TS16 | M12 X 20mm |
| TS24 | 3/8"-16NC x .75" |
| TS34 | M10-1.5x25.4mm |
| TS51 | 5/16"-18NC x .75" |
| TS51 | 5/16"-18NC x .75" |
| TS52 | M8 x 15mm |
| TS53 | M8 x 12mm |
| TS54 | M10 x 16mm |
| TS55 | M8 x 20mm |

Grip Ring Stem



Socket Options

Shepherd has many solutions to help you mount your casters to your equipment quickly and easily. See pages 48-49 for more information.

▲ GG Gray caster/ dark grey tread WG White caster/ dark grey tread

BG Black caster/dark grey tread

6mm Attaching Bolt

thicker than TP21.





Mighty-Mite



Features

- High-strength & heat treated steel for increased durability and caster life
- Dual ball raceways
- RoHS compliant plating for corrosion resistance
- Octagon washer on stem models for easy installation
- NSF approved (less thread guards (consult factory)

Applications

- Store fixtures
- Carts
- Institutional Equipment
- Food Service Equipment
- Furniture
- Janitorial Equipment
- Office Equipment

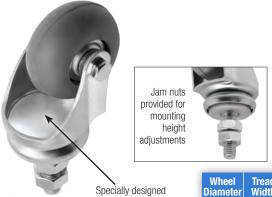
| Wheel Diameter (Inches) | Width | Mounting Height (Inches) | Swivel Radius (Inches) | Tread Type | Caster Finish | Dynamic Load (Pounds) | Base Model Number (Add fastening code) | Fastening Selection* |
|-------------------------------|--------|--------------------------------|------------------------------|-------------|---------------|-----------------------------|--|--------------------------------------|
| | | | | Soft Rubber | Zinc Plated | 70 | PRE16TZ-3R | Threaded: 605 Swivel Plate: 113 |
| | | | | Soft Rubber | Black Oxide | 70 | PRE16B0-3R | Threaded: 634 |
| 1-5/8" | 11/16" | 2-5/16" | 1-5/8" | Polyolefin | Zinc Plated | 75 | PRE16TZ-3E | Threaded: 532, 844 |
| | | | | Polyolefin | Black Oxide | 75 | PRE16B0-3E | Threaded: 532, 844 Grip Neck: 302 |
| | | | | Polyolefin | Copper Oxide | 75 | PRE16CO-3E | Grip Neck: 302 Swivel Plate: 113 |



| , 844 | |
|-------|--|
| | |
| , 844 | |
| , 044 | |
| | |
| | |

| | *To order | include blue | factoner code i | n Race Model | Number Evample | PRE16 605 ZN-3R | |
|---|------------------------|---|----------------------|---------------------|-----------------|---|--|
| 1 | , | ed Stem | | Grip Neck Top Plate | | | |
| | 844 - | 532 - | 605 - | - 634 — | — 302 —— | 113 | |
| | UNC20 1/2"↓ 1/4" | 3/4"↓ ↓ ↓ ↓ ↓ ↓ ↓ ↓ ↓ ↓ ↓ ↓ ↓ ↓ ↓ ↓ ↓ ↓ ↓ | 1-1/2" UNC16 3/8" | UNC16 3/8" | "Z/1- 5/16" | \$\frac{1}{2}\frac{1}{2}\frac{9}{1}\frac{9}{1}\frac{9}{1}\frac{1}{2}\frac{9}{1}\frac{1}{2}\frac{9}{1}\frac{1}{2}\frac{9}{1}\frac{1}{2}\frac{9}{1}\frac{1}{2}\frac{9}{1}\frac{1}{2}\frac{9}{1}\frac{1}{2}\frac{9}{1}\frac{1}{2}\frac{9}{1}\frac{1}{2}\frac{9}{1}\frac{1}{2}\frac{9}{1}\frac{1}{2}\frac{9}{1}\frac{1}{2}\frac{9}{1}\frac{1}{2}\frac{1}{2}\frac{1}{2}\frac{9}{1}\frac{1}{2 | |

Glass Handling Caster



raceway system protects against debris

Features

- Specially designed raceway system protects against debris
- Soft non-marking neoprene rubber wheels
- Ball bearing wheels for added rollability
- Zinc plated for corrosion resistance

Applications

- Glass Industry
- Plant Operation
- Conveyer Systems
- Material Handling

Options

• Fastening Selections: Additional options available upon request (minimums may apply).

| Wheel Diameter (Inches) | Width | Mounting Height (Inches) | Swivel Radius (Inches) | Tread Material | Wheel Bearing | Dynamic Load (Pounds) | Base Model # | Fastening Selection |
|-------------------------------|--------|--------------------------------|------------------------------|-------------------|------------------|-----------------------------|----------------------|------------------------|
| 2" | 15/16" | 2-15/16" | 1-13 /16" | Neoprene | Ball | 75 | PGN20675ZN-NPR21(GG) | Threaded: 675 |
| | | | | | | | A | 675 |

Features

- Long stem made especially for rolling ladders (does not include spring)
- Zinc finish
- Dual ball bearing raceways
- Soft rubber wheels (75 Shore A)

Applications

• Rolling Ladders

Fastening Specs

- Overall Stem Length: 4-13/16"
- Thread Diameter: 5/16" UNC18
- Thread Length: 5/8" UNC18

| 3" model | 2" model |
|----------|----------|
| | |

PDT Casters

Ladder Caster

Wheel Swivel Radius Dynamic Load **Tread** Mounting Tread Height (Inches) Diameter (Inches) Base Model # Width Material **Bearing** (Pounds) (Inches) (Inches) 2" 13/16" 2-1/2" 1-13/16" Soft Rubber Plain 80 PLD20820ZN-3R 3" PLD30820ZN-3R 13/16' 3-11/16' 2-3/8" Soft Rubber Plain 110

Features

- Total Lock lever integrated into body
- Sleek, all plastic body
- Matching thread guards
- Polyurethane tread

Applications

- Electronic Equipment
- Seating
- Medical Equipment

| 6 |
|---|
| |
| |

| Wheel Diameter (inches) | Width | | Swivel Radius (Inches) | Finish | Dynamic Load (Pounds) | Model # | Fastening Selection |
|-------------------------------|-------|--------|------------------------------|--------|-----------------------------|----------------------|------------------------|
| 3" | 1" | 4-3/4" | 2-11/16" | Silver | 75 | PDT30805SV-TPU01(KK) | Threaded: 805 |
| | | | | | | A | |



Self-Braking Chair Casters

Features

- Choice of models that automatically brake with or without weight
- Constructed of injection-molded engineering grade nylon
- Urethane tread

Applications

- Seating
- Medical Equipment

Options

 Braking: Model PSC50223BK-U brakes when weight is applied. Model PSD50223BK-U brakes without weight, rolls when weight is applied.

| Wheel Diameter (mm) | Braking Type | Mounting Height (Inches) | Swivel Radius (Inches) | Tread Material | Dynamic Load (Pounds) | Model # | Fastening Selection |
|---------------------------|---------------------|--------------------------------|------------------------------|-------------------|-----------------------------|--------------|------------------------|
| 5()mm | Compression brake | 2-7/16" - 2-1/2" | 2-1/16" | Urethane | 75 | PSC50223BK-U | Grip Ring: 223 |
| | Decompression brake | 2-3/8" - 2-7/16" | 2-1/16" | Urethane | 75 | PSD50223BK-U | |

12-15 lbs to activate brakes below.

Compression brake models brake when you sit down.

Decompression brake models brake when you stand up.





PEMCO.

Pemco Shopping Cart



Features

- Considered by many to be the standard of the industry.
- Wheel tread is mechanically locked to core. On KasterKat models wheel tread is also chemically bonded.
- Many Pemco models feature the patented sealed bearing features double ball raceway that is insert-molded into the hub. The single spindle design cannot become misaligned with use.

Applications

Shopping carts

Options

- Anti-static and selfbraking models available.
- Caster finish options including standard zinc plating, PemCoat and Precision Hollow Rivet.
- Wheel tread options including polyurethane, TPR and anti-static polyurethane.

Caster Finish Selection




Standard Zinc plated



PemCoat™ optional finish prolongs caster fork life in the worst conditions. Available by special order only; please consult factory for minimums and details.

Pemco Bearing Difference

Legacy Single Spindle Bearing



Bearing is insert-molded into the polypropylene hub. This bearing is a single spindle design that cannot become misaligned with use. It is also sealed on both sides after being pre-lubricated with high quality grease.

New Dual Precision Bearing



Pemco now offers a new dual precision bearing for smooth, quiet rolling. This bearing is also pressed into the hub for greater durability and longer service life.

The **KasterKat** premium features a molded, red annular ring mixed with polyurethane, between the hub and our premium polyurethane tread. This process provides both a chemical bond and a mechanical lock between the tread and hub.



Polykat wheels features a polyurethane tread mechanically locked to a polypropylene core. This design helps prevent tread separation.



QuietKat wheels are very durable, roll easy and are well suited for a variety of applications. The wheel cushions your ride over rough surfaces, providing excellent shock absorption. The softer 88A Durometer TPR tread design will not mark your floors.



SuperKat wheels feature a soft natural rubber tread material along with a more rounded tread shape. This design allows the wheel to rotate as it is pulled sideways by cart pusher machines. Because the wheel is allowed to spin, even with sharp turns, it is much more resistant to flat spotting compared to conventional wheels. This design has been used successfully in Europe for over 20 years.





Pemco Shopping Cart

Continued from previous page

| Wheel Diameter (Inches) | Width | Mounting Height (Inches) | Bearing Bore (Inches) | Bearing Type | Tread/ Core Color | Thread Guard Color | Wheel Features | Dynamic Load (Pounds) | Caster Model | Wheel Model |
|-------------------------------|--------|--------------------------------|-----------------------------|----------------|----------------------|--------------------------|--------------------------|-----------------------------|-----------------|----------------|
| Kaste | rKat F | Premiun | n | | | | | | | |
| | | | | Single Spindle | Dark Blue/Grey | Dark Blue | Standard | 250 | 77679E | 83119E |
| 5" | 1-1/4" | 5-7/8" | 5/16" | Single Spindle | Grey/Grey | Grey | Standard | 250 | 77679Y | 83119Y |
| | | | | Single Spindle | Dark Blue/Grey | Dark Blue | Tensioner (Self Braking) | 250 | 77695E | 83207E |



PolyKat

| 4" | 1-1/4" | 4-11/16" | 5/16" | Single Precision | Dark Blue/Grey | Dark Blue | Standard | 250 | 77687E | 83194E |
|----|--------|----------|----------------|------------------|-----------------|-----------|-------------------------------|-----|---------|---------|
| | | | | Dual Precision | Dark Blue/Grey | Dark Blue | Standard | 250 | 77520EZ | 83122EZ |
| | | | | Dual Precision | Dark Grey/Black | Black | Standard | 250 | 77688YZ | 83195YZ |
| | | | | Delrin | Black/Black | None | Economical | 200 | 77142G | 8161G |
| 5" | 1-1/4" | " 5-7/8" | 5-7/8" 5/16" | Single Spindle | Dark Blue/Grey | Dark Blue | Anti-Static | 250 | 77639E | 83184E |
| | | | | Single Spindle | Dark Blue/Grey | Orange | Tensioner (self-braking) | 250 | 77662E | 83190E |
| | | | | Single Spindle | Dark Blue/Grey | Orange | Adjustable Tensioner | 250 | 77692E | 83202E |
| | | | | Single Spindle | Dark Blue/Grey | Orange | Fusion: Anti-static/Tensioner | 250 | 77699E | 83206E |



QuietKat

| | Quicti | | | | | | | | | | |
|---|--------|--------|----------------|------------|----------------|------------|--------|-------------------------------|---------|--------|--------|
| ı | | | Dual Precision | Grey/Black | Black | Standard | 250 | 77103Y | 83203YZ | | |
| | 5" | 1-1/4" | 5-7/8" | 5/16" | Single Spindle | Grey/Black | Black | Anti-Static | 250 | 77123Y | 83211Y |
| | J | 1-1/4 | J-1/0 | 3/10 | Single Spindle | Grey/Black | Orange | Tensioner (self-braking) | 250 | 77124Y | 83212Y |
| | | | | | Single Spindle | Grey/Black | Orange | Fusion: Anti-static/Tensioner | 250 | 77125Y | 83219Y |



SuperKat

| | | | | I | l = . == | | | | l l . | |
|----|--------|--------|-------|----------------|----------------|-----------|---------------------------------|-----|------------|--------|
| 5" | 1-1/4" | 5-7/8" | 5/16" | Dual Precision | Dark Blue/Grey | Dark Blue | Anti-flat spot for cart pushers | 250 | 77146E 8 | 83224E |



PolyKat Anti-Static. Say goodbye to straps and chains. Patented anti-static wheel discharges static electricity of shopping cart every rotation of the wheel.



Standard **Tensioner** wheel reduces damage caused by rolling, unattended shopping carts. They are designed to hold unattended shopping carts on a slight slope (1-2 degrees) and slow down acceleration on greater slopes.



Adjustable Tensioner

wheels have deceleration is pre-set at the factory for average conditions. Parking lot conditions vary widely -- the amount of deceleration can easily be field adjusted to meet customer needs.



Fusion wheels feature the fusion of anti-static and tensioner wheel for the ultimate in shopper comfort and protection. No field adjustment necessary.





Nomenclature

With thousands of options, casters can be difficult to specify. Please contact the professionals for fast help at www.shepherdcasters.com or call us at 1-800-253-0868.

Example model number shown (PRE50273ZN-TPR B is a Regent caster (**PRE**). The wheel diameter is 5" (**50**). The fastening is a grip ring stem (**273**). The caster fork finish is zinc (**ZN**). The wheel is a TPR (**TPR**). The caster has an optional tread lock brake (**B**).



PRE50273ZN-TPR B

Wheel Diameter

All series except twin wheels are 2 digits and are in inches, ie 30=3". Some twin wheels extend to 3 digits ie 100=100mm

Fastening

See pages 51-58 for a listing of all fastenings

Finish

ZN-Zinc
TZ-ROHS compliant
Zinc plating
B0-Black Oxide
BK-Black
BB-Bright Brass
BC-Bright Chrome

BB-Bright Brass BC-Bright Chrome WA-Windsor Antique SC Satin Chrome

SC Sati (MOQ)

Wheel

Single wheel casters only
See pages 40-47 for a listing of all wheel types, some lighter duty casters have a 2 digit code.

Options

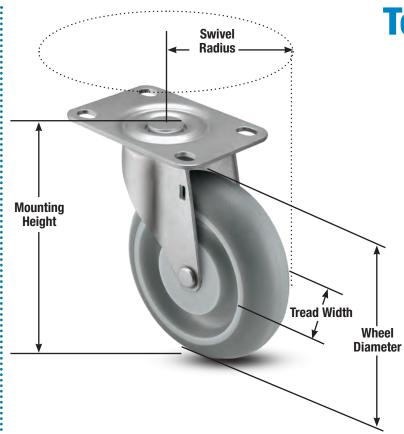
Will include brake options and other non-standard options. In Twin wheels will also include tread options such as urethane (-U). See individual product sections for details.

Caster Code

| Code | Description |
|------|-------------------------|
| PRE | Regent-Swivel |
| PRI | Regent-Rigid |
| PMN | Monarch |
| PRQ | General Duty Rigid |
| PSQ | General Duty Swivel |
| C00 | Low Profile Low Profile |
| BLS | Low Profile Swivel |
| BLM | Low Profile Swivel |
| BLR | Low Profile Rigid |
| BLR | Low Profile Rigid |
| BDS | BDS Swivel |
| BDR | BDR Swivel |
| POM | Omega |
| PRS | RS Series |
| PRT | RT Total Lock Series |
| PEC | Eclipse |

| Code | Description |
|------|-------------------------|
| PGE | Genesis |
| PSN | Ball Casters Saturn |
| PPL | Ball Casters Planet |
| PBH | Baron |
| PSF | SoftTech Series |
| PUT | Ultima Series |
| PPA | Pacer Series |
| PTW | Source II |
| PSC | Specialty Chair Casters |
| PSD | Specialty Chair Casters |
| TGE | Genesis Dual |
| GRX | GRX High Performance |
| PLD | Ladder Caster |
| PGN | Glass Handling Casters |
| PDT | PDT Caster |

Caster Terms



Other Important Selection Considerations:

- **Load capacity:** divide the fully loaded product weight by the number of casters to determine the dynamic load rating required per caster.
- Floor conditions: hard treads usually provide greater capacity, but are louder and can damage some floors. Soft treads are quieter, more floor protective, more shock absorbing, and roll more easily over obstructions.
- Rollability: the right bearing and wheel material can make a big difference. Precision ball bearings reduce the effort needed to initiate and sustain rolling—while larger diameter, crowned and hard tread wheels also generally help with improved rollability.
- Brakes: a host of brake options are available, some designed for economic solutions (Side and Friction), others for a positive locking wheel brake (Tread Locks and Top Locks), and others to ensure safety by positively locking both wheel and swivel (Total Locks).
- Mounting methods: many considerations come into selecting the right fastening method. With hundreds of options available, we have the experience to ensure you utilize the proper method.
- Maintenance considerations: various bearing types are available to provide maintenance free operation.
- Unusual conditions: are frequent washings, salt water, high heat, or non-magnetic requirements present? We have you covered if so.

Terms & Definitions

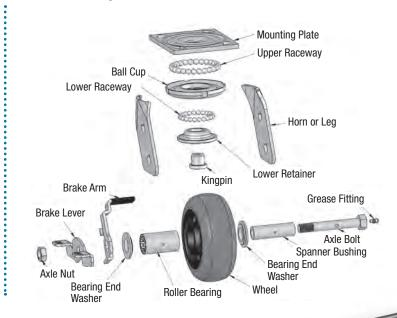
Swivel Radius – The distance from the center of the fastening to the outer most point of the caster. This specifies the minimum clearance required for a mounted caster to swivel 360 degrees.

Wheel Diameter – The vertical measurement from the bottom to the top of the wheel (wheel diameter also commonly refers to the size of the caster). Generally, the larger the wheel diameter, the easier it will roll.

Mounting Height – The total distance the caster raises the unit off the floor when assembled. It is ideally the measurement from the bottom of the wheel to the top of the fastening (does not include stem within the unit).

Dynamic Load – The calculated load a caster has been designed to support while in use. This dynamic calculation is determined by static load, durability and impact factors—and is assigned on a per caster basis. To determine the load required based on the number of casters on the unit, divide the fully loaded product weight by the number of casters.

Caster Assembly Parts





Wheel Selection Guide

Polyolefin Wheels



Soft & Hard **Rubber Wheels**



Thermoplastic Rubber (TPR) Wheels



MonoTech Wheels



Pneumatic/ **No-Matic Wheels**



Thermoplastic (TPU) **Polyurethane** Wheels



Vipor Wheels



Solid Urethane & Nylon Wheels



Wheel Application Guide

| | | | | e e | |
|----------------------------|-----------|-----------|-----------|-----------|-----------|
| Wheel Type | Carpet | Linoleum | Wood | Concrete | Tile |
| MonoTech | Good | Excellent | Excellent | Excellent | Excellent |
| Thermoplastic Rubber (TPR) | Good | Good | Good | Good | Good |
| Polyurethane (TPU) | Good | Good | Good | Excellent | Excellent |
| Soft Rubber** | Good | Good | Good | Good | Good |
| Hard Rubber** | Good | | | Good | |
| Polyolefin | Good | | | Good | Good |
| Vipor | Excellent | Good | Good | Excellent | Good |
| Pneumatic** | Good | Good | Good | Good | Good |
| No-Matic** | Good | Good | Good | Good | Good |
| Phenolic | Good | | | Good | |
| Glass Filled Nylon | Good | | | Good | |
| Cast Iron | | | | Good | |

^{*}Always consult your flooring manufacturer to determine the best wheel materials for your floor prior to use.

^{**}Some industrial rubber wheels may leave rubber residue on certain floor types, test prior to use.

Polyolefin Wheels

Polyolefin (Popular on Regent, Monarch, Series)

| Wheel Diameter (Inches) | Tread Width (Inches) | Bearing | Hub Length (Inches) | Axle Size (Inches) | Color Tread/ Core | Durometer / Shore Scale | Dynamic Load (Pounds) | Part Number |
|-------------------------------|----------------------------|---------|---------------------------|---------------------------|-------------------------|----------------------------|-----------------------------|----------------|
| 1-1/4" | 17/32" | Plain | .63" | 3/16" | Black | 70D | 75 | 007114 |
| 1-5/8" | 11/16" | Plain | .77" | 7/32" | Black | 70D | 80 | 006971 |
| 2" | 13/16" | Plain | .90" | 1/4" | Black | 70D | 100 | 006972 |
| 2-1/2" | 13/16" | Plain | .92" | 1/4" | Black | 70D | 120 | 007213 |
| 3" | 13/16" | Plain | .99" | 1/4" | Black | 70D | 125 | 007386 |
| 3 | 1-1/4" | Plain | 1.56" | 3/8" | Black | 70D | 270 | 005100 |
| | 15/16" | Plain | 1.15" | 5/16" | Black | 70D | 150 | 004101 |
| 4" | 1-1/4" | Plain | 1.56" | 3/8" | Black | 70D | 275 | 005102 |
| | 2" | Plain | 2.375" | 1-3/16" bore ¹ | Black | 70D | 500 | WH4X2P0D19 |
| | 15/16" | Plain | 1.15" | 5/16" | Black | 70D | 150 | 007310 |
| 5" | 1-1/4" | Plain | 1.56" | 3/8" | Black | 70D | 300 | 005103 |
| | 2" | Plain | 2.375" | 1-3/16" bore ¹ | Black | 70D | 600 | WH5X2P0D19 |
| 6" | 2" | Plain | 2.375" | 1-3/16" bore ¹ | Black | 70D | 600 | WH6X2P0D19 |
| 8" | 2" | Plain | 2.375" | 1-3/16" bore ¹ | Black | 70D | 900 | WH8X2P0D19 |

¹Requires bearing and spanner to utilize 1/2" axle.



2" Regent/



2" Low Profile



2-1/2" Low Profile BLS/BLM

Features

- The most economical hard tread wheel solution
- Non-marking and resistant to frequent wash-downs, oil, grease, cleaning solutions, and most chemicals
- High-impact strength in a lightweight injection molded construction
- Other wheel options available; please consult factory for details
- Temperature Range: -20° to 180° F

Solid Wall Polyolefin (Popular on Regent, Monarch, Low Profile 00 and Low Profile BLS/BLM Series)

| | Wheel Diameter (Inches) | | Bearing | Hub Length (Inches) | Axle Size (Inches) | | Chara Caala | | Number |
|---|-------------------------------|----------|---------|---------------------------|-----------------------|-------|-------------|-----|--------|
| Г | | 3/4" | Plain | .90" | 1/4" | Black | 70D | 100 | 007956 |
| | 2" | 3/4" | Plain | .921" | 5/16" | Black | 70D | 100 | 618712 |
| | | 1-13/16" | Plain | 1.85" | 5/16" | Black | 70D | 300 | 618901 |
| E | 2-1/2" | 1-3/4" | Roller | 1.94" | 3/8"2 | Black | 70D | 400 | 618820 |

²Requires spanner #009292 to utilize 3/8" axle.



2" Spherical: Baron Series

Spherical Polyolefin (Popular on Baron Series)

| Wheel Diamete (Inches) | Tread Width (Inches) | Bearing | Hub Length (Inches) | Axle Size (Inches) | Color Tread/ Core | Durometer / Shore Scale | Dynamic Load (Pounds) | Part Number |
|------------------------------|----------------------------|---------|---------------------------|-----------------------|-------------------------|----------------------------|-----------------------------|----------------|
| 2" | _ | Plain | 1.98" | 1/4" | Black | 70D | 100 | 006520 |

Popular Polyolefin Caster Series









Soft and Hard Rubber Tread Wheels



Features

- Soft rubber wheels combine a soft tread on a hard rubber core—offering quiet movement, a cushioned ride, and added floor protection
- Hard rubber wheels provide higher load capacities and impact resistance
- Resistant to most chemicals and oils
- Temperature Range: -40° to 160° F

| Wheel Diameter (Inches) | Tread Width (Inches) | Bearing | Hub Length (Inches) | Axle Size (Inches) | Wheel Color | Durometer / Shore Scale | Dynamic Load (Pounds) | Part Number |
|-------------------------------|----------------------------|-----------|---------------------------|-----------------------|----------------|----------------------------|-----------------------------|----------------|
| Soft Rub | ber (Pop | ular on F | Regent, a | ind Monarch | Series) | | | |
| 1-5/8" | 23/32" | Plain | .77" | 7/32" | Black | 75A | 70 | 006371 |
| OII | 13/16" | Plain | .92" | 1/4" | Black | 75A | 80 | 006102 |
| 2" | 13/16" | Plain | .92" | 5/16" | Dark Grey | 75A | 80 | 618711 |
| 2-1/2" | 13/16" | Plain | .92" | 1/4" | Black | 75A | 90 | 006742 |
| 3" | 13/16" | Plain | .99" | 1/4" | Black | 75A | 110 | 007385 |
| J | 1-1/4" | Plain | 1.56" | 3/8" ¹ | Black | 75A | 150 | 615493 |
| 3-1/2" | 1-1/4" | Plain | 1.56" | 3/8" 1 | Black | 75A | 150 | 615121 |
| 4" | 15/16" | Plain | 1.15" | 5/16" | Black | 75A | 125 | 007272 |
| 4" | 1-1/4" | Plain | 1.56" | 3/8" 1 | Black | 75A | 165 | 615514 |
| 5" | 15/16" | Plain | 1.15" | 5/16" | Black | 75A | 130 | 007312 |
| 5 | 1-1/4" | Plain | 1.56" | 3/8" 1 | Black | 75A | 200 | 615519 |

¹Requires spanner# 612240 to utilize 3/8" axle, order separately with wheel.

Hard Rubber (Popular on Regent, and Monarch Series)

| | | | , | | , | | | |
|--------|--------|-------|-------|--------|------------|-----|-----|--------|
| 2" | 13/16" | Plain | .92" | 1/4" | Black | 80D | 100 | 006646 |
| | 13/16" | Plain | .92" | 5/16" | Loden Grey | 80D | 100 | 618710 |
| 2-1/2" | 13/16" | Plain | .92" | 1/4" | Black | 80D | 110 | 006744 |
| 3" | 13/16" | Plain | .99" | 1/4" | Black | 80D | 120 | 007380 |
| 3 | 1-1/4" | Plain | 1.56" | 3/8" 1 | Black | 80D | 210 | 615487 |
| 3-1/2" | 1-1/4" | Plain | 1.56" | 3/8" 1 | Black | 80D | 250 | 615120 |
| 4" | 15/16" | Plain | 1.15" | 5/16" | Black | 80D | 150 | 007271 |
| 4 | 1-1/4" | Plain | 1.56" | 3/8" 1 | Black | 80D | 255 | 615513 |
| 5" | 15/16" | Plain | 1.15" | 5/16" | Black | 80D | 150 | 007311 |
| อ | 1-1/4" | Plain | 1.56" | 3/8" 1 | Black | 80D | 280 | 615516 |

¹Requires spanner# 612240 to utilize 3/8" axle, order separately with wheel.

Spherical Soft Rubber (Popular on Baron Series)

| | Wheel Diameter (Inches) | Bearing | Hub Length (Inches) | Axle Size (Inches) | Wheel Color | Durometer / Shore Scale | Dynamic Load (Pounds) | Part Number |
|-------------------|-------------------------------|---------|---------------------------|-----------------------|----------------|----------------------------|-----------------------------|----------------|
| 1-5/8" Spherical: | 1-5/8" | Plain | 1.52" | 7/32" | Black | 75A | 75 | 006522 |
| Baron Series | | | | | | | | |

Popular Rubber Tread Caster Series



Thermoplastic Rubber (TPR) Wheels

TPR (Popular on Regent, and Monarch Series)

| Wheel Diameter (Inches) | Tread Width (Inches) | Bearing | Tread/Core Color | Thread Guard | Hub Length (Inches) | Axle Size (Inches) | Durometer / Shore Scale | Dynamic Load (Pounds) | Part Number |
|-------------------------------|----------------------------|----------------|---------------------|-----------------|---------------------------|-----------------------|----------------------------|-----------------------------|----------------|
| 2" | 13/16" | Plain | Grey/Black | None | 0.9" | 1/4" | 40D | 80 | 007962 |
| | 13/16" | Plain | Grey/Black | None | 0.92" | 5/16" | 40D | 80 | 618713 |
| 2-1/2" | 13/16" | Plain | Grey/Black | None | 0.9" | 1/4" | 40D | 90 | 007964 |
| | 13/16" | Plain | Grey/Black | None | 0.99" | 1/4" | 40D | 125 | 008063 |
| 3" | 1-1/4" | Delrin | Grey/Grey | None | 1.5" | 3/8" | 85A | 210 | 009014 |
| | 1-1/4" | Precision Ball | Grey/Grey | Full | 1.6" | 3/8" | 85A | 210 | 008412 |
| 3-1/2" | 1-1/4" | Delrin | Grey/Grey | None | 1.5" | 3/8" | 85A | 250 | 009197 |
| 3-1/2 | 1-1/4" | Ball | Grey/Grey | Partial | 1.625" | 3/8" | 85A | 250 | 009198 |
| | 15/16" | Plain | Grey/Black | None | 1.15" | 5/16" | 75A | 125 | 008064 |
| 4" | 1-1/4" | Delrin | Grey/Grey | None | 1.5" | 3/8" | 85A | 260 | 009018 |
| 4 | 1-1/4" | Precision Ball | Grey/Grey | Partial | 1.6" | 3/8" | 85A | 260 | 008424M |
| | 1-1/4" | Precision Ball | Grey/Grey | Full | 1.6" | 3/8" | 85A | 260 | 008415M |
| | 15/16" | Plain | Grey/Black | None | 1.15" | 5/16" | 75A | 150 | 008065 |
| 5" | 1-1/4" | Delrin | Grey/Grey | None | 1.5" | 3/8" | 85A | 280 | 009022 |
| อ | 1-1/4" | Precision Ball | Grey/Grey | Partial | 1.6" | 3/8" | 85A | 280 | 008427M |
| | 1-1/4" | Precision Ball | Grey/Grey | Full | 1.6" | 3/8" | 85A | 280 | 008418M |
| 6" | 1-1/4" | | Grey/Grey | Partial | 1.6" | 3/8" | 85A | 300 | 008430M |
| 0 | 1-1/4" | Precision Ball | Grey/Grey | Full | 1.6" | 3/8" | 85A | 300 | 008421M |



Features

- A better alternative to standard rubber wheels
- Non-marking and floor protective
- Tread is chemically bonded to the core
- Resistant to chemicals and oils, and ideal for wash down applications
- Can be manufactured in a variety of special colors; consult factory for minimums and details
- Temperature Range: -40° to 180° F





MonoTech Wheels



Features

- Provides ultimate floor protection and a quiet, cushioned ride
- Rolls over obstacles with ease
- Will not flat spot and is excellent on any floor type
- Rejects floor debris, including metal shavings and glass
- Donut tread wheels provide easier rollability and maneuverability
- Temperature Range: -45° to 180° F

| | Wheel Diameter (Inches) | Width | | Tread Shape | Thread Guard | Hub Length (Inches) | Axle Size (Inches) | Durometer / Shore Scale | Dynamic Load (Pounds) | Part Number |
|--|-------------------------------|-------|--|----------------|-----------------|---------------------------|-----------------------|----------------------------|-----------------------------|----------------|
|--|-------------------------------|-------|--|----------------|-----------------|---------------------------|-----------------------|----------------------------|-----------------------------|----------------|



Precision bearing model



Plain bearing model

MonoTech Light Duty (Popular on Regent and Monarch)

| 3" | 13/16" | Plain | Donut | None | 1.01" | 1/4" | 65A | 120 | 009001 |
|-----|--------|----------------|-------|------|-------|-------|-----|-----|--------|
| 4" | 15/16" | Plain | Donut | None | 1.18" | 5/16" | 65A | 150 | 009003 |
| 5" | 15/16" | Plain | Donut | None | 1.18" | 5/16" | 65A | 160 | 007315 |
| j j | 15/16" | Precision Ball | Donut | Full | 1.18" | 5/16" | 65A | 160 | 007320 |



MonoTech Flat

| 3-1/2" | 1-1/4" | Precision Ball | Flat | Partial | 1-5/8" | 3/8" | 65A | 250 | 009916 |
|--------|--------|----------------|------|---------|----------|------|-----|-----|--------|
| 3-1/2 | 1-1/4" | Delrin | Flat | None | 1-1/2" 1 | 3/8" | 65A | 250 | 009913 |
| 4" | 1-1/4" | Precision Ball | Flat | Partial | 1-5/8" | 3/8" | 65A | 300 | 009917 |
| 4 | 1-1/4" | Delrin | Flat | None | 1-1/2" 1 | 3/8" | 65A | 300 | 009914 |
| 5" | 1-1/4" | Precision Ball | Flat | Partial | 1-5/8" | 3/8" | 65A | 325 | 009918 |
| อ | 1-1/4" | Delrin | Flat | None | 1-1/2" 1 | 3/8" | 65A | 325 | 009915 |

¹Requires spanner# 612240 to utilize 3/8" axle, order separately with wheel.



MonoTech Donut

| | 4" | 1-1/4" | Precision Ball | Donut | Partial | 1-5/8" | 3/8" | 65A | 250 | 009919 |
|---|-----|--------|----------------|-------|---------|---------------------|------|-----|-----|--------|
| L | 4 | 1-1/4" | Delrin | Donut | None | 1-1/2" ¹ | 3/8" | 65A | 250 | 009907 |
| Г | 5" | 1-1/4" | Precision Ball | Donut | Partial | 1-5/8" | 3/8" | 65A | 300 | 009908 |
| ı | ວ | 1-1/4" | Delrin | Donut | None | 1-1/2" 1 | 3/8" | 65A | 300 | 009901 |
| Г | GII | 1-1/4" | Precision Ball | Donut | Partial | 1-5/8" | 3/8" | 65A | 325 | 009904 |
| L | 6" | 1-1/4" | Delrin | Donut | None | 1-1/2" ¹ | 3/8" | 65A | 325 | 009903 |

¹Requires spanner# 612240 to utilize 3/8" axle, order separately with wheel.

Popular MonoTech Caster Series



Regent



Pneumatic and No-Matic Wheels

Pneumatic

| Wheel Diameter (Inches) | Width | Bearing | Tread/ Core Color | Hub Length (Inches) | Axle Size (Inches) | Tire Pressure | Dynamic Load (Pounds) | Part Number |
|-------------------------------|--------|--------------|-------------------------|---------------------------|-----------------------|------------------|-----------------------------|----------------|
| 6" | 1-1/4" | Ball Bearing | Black/Grey | 1.57" | 3/8" | 90PSI | 150 | 006006 |



Pneumatic Features

- Shock absorbing to reduce vibration to protect equipment and cargo
- Smooth ride indoors or outdoors
- Will roll over obstacles, thresholds, and uneven surfaces with ease
- Durable polypropylene core
- 90 PSI

No-Matic (3" Regent/Monarch/)

| | Wheel Diameter (Inches) | Tread Width (Inches) | Bearing | Tread/ Hub Core Length Color (Inches) | | Axle Size (Inches) | Durometer / Shore Scale | Dynamic Load (Pounds) | Part Number |
|---|-------------------------------|----------------------------|--------------|---|-------|-----------------------|----------------------------|-----------------------------|----------------|
| Γ | 3" | 13/16" | Plain | Black/Grey | .99" | 1/4" | 70A | 150 | 010283 |
| Г | 6" | 1-1/4" | Ball Bearing | Black/Grey | 1.57" | 3/8" | 70A | 150 | 009922 |
| | U | 1-1/4" | Ball Bearing | Grey/Grey | 1.57" | 3/8" | 70A | 150 | 009923 |



No-Matic Features

- A pneumatic look and feel without the maintenance and risk of flat tires
- Available in a non-marking grey tire
- Shock absorbing and will roll over obstacles, thresholds, and uneven surfaces with ease
- Durable polypropylene core

Popular No-Matic Caster Series





Thermoplastic Urethane (TPU)



Features

- Consists of a high-grade urethane tread mechanically interlocked to a polyolefin core
- Urethane offers extended wear and excellent floor protection
- Highly resistant to chemicals and oils
- Handles higher load ratings and provides excellent durability
- Temperature Range: -40° to 180° F

TPU (Popular on Regent, and Monarch)

| Wheel Diameter (Inches) | Tread Width (Inches) | Bearing | Tread/Core Color | Thread Guard | Hub Length (Inches) | Axle Size (Inches) | Durometer / Shore Scale | Dynamic Load (Pounds) | Part Number |
|-------------------------------|----------------------------|----------------|---------------------|-----------------|---------------------------|-----------------------|----------------------------|-----------------------------|----------------|
| 2" | 13/16" | Plain | Grey/Black | None | 0.9" | 1/4" | 40D | 100 | 007963 |
| 2-1/2" | 13/16" | Plain | Grey/Black | None | 0.9" | 1/4" | 40D | 120 | 007965 |
| | 13/16" | Plain | Grey/Black | None | 0.99" | 1/4" | 40D | 125 | 008083 |
| 3" | 1-1/4" | Precision Ball | Blue/Grey | Full | 1.6" | 3/8" | 45D | 250 | 008443 |
| | 1-1/4" | Precision Ball | Grey/Grey | Full | 1.6" | 3/8" | 45D | 250 | 008413 |
| 3-1/2" | 1-1/4" | Ball | Grey/Grey | Partial | 1.625" | 3/8" | 45D | 275 | 009199 |
| | 15/16" | Plain | Grey/Black | None | 1.15" | 5/16" | 40D | 150 | 008084 |
| | 1-1/4" | Precision Ball | Blue/Grey | Partial | 1.6" | 3/8" | 45D | 300 | 008444M |
| 4" | 1-1/4" | Precision Ball | Blue/Grey | Full | 1.6" | 3/8" | 45D | 300 | 008446M |
| | 1-1/4" | Precision Ball | Grey/Grey | Partial | 1.6" | 3/8" | 45D | 300 | 008425M |
| | 1-1/4" | Precision Ball | Grey/Grey | Full | 1.6" | 3/8" | 45D | 300 | 008416M |
| | 15/16" | Plain | Grey/Black | None | 1.15" | 5/16" | 40D | 150 | 008085 |
| | 1-1/4" | Precision Ball | Blue/Grey | Partial | 1.6" | 3/8" | 45D | 315 | 008445M |
| 5" | 1-1/4" | Precision Ball | Blue/Grey | Full | 1.6" | 3/8" | 45D | 315 | 008447M |
| | 1-1/4" | Precision Ball | Grey/Grey | Partial | 1.6" | 3/8" | 45D | 315 | 008428M |
| | 1-1/4" | Precision Ball | Grey/Grey | Full | 1.6" | 3/8" | 45D | 315 | 008419M |
| 6" | 1-1/4" | Precision Ball | Grey/Grey | Partial | 1.6" | 3/8" | 45D | 325 | 008431M |
| U | 1-1/4" | Precision Ball | Grey/Grey | Full | 1.6" | 3/8" | 45D | 325 | 008422M |

Razer (TPR)



- Grey Thermoplastic Rubber (TPR) tread chemically bonded to polyolefin core
- Full Metal Thread Guard on 3" to 5" models
- Temperature Range: -30°F to +180°F

Razer Thermoplastic Rubber on Polyolefin

| Wheel Diameter (Inches) | | Bearing | Tread/Core Color | Thread Guard | | Axle Size (Inches) | Durometer / Shore Scale | Dynamic Load (Pounds) | Part Number |
|-------------------------------|------|---------|---------------------|-----------------|-------|-----------------------|----------------------------|-----------------------------|-----------------|
| 2" | 3/4" | Plain | Grey | None | 0.84" | 5/16" | 85A | 110 | RZ-02TPN-070-05 |
| 3" | 7/8" | Ball | Grey | Full | 1.16" | 5/16" | 85A | 110 | RZ-03TPP-090-05 |
| 4" | 7/8" | Ball | Grey | Full | 1.16" | 5/16" | 85A | 110 | RZ-04TPP-090-05 |
| 5" | 7/8" | Ball | Grey | Full | 1.16" | 5/16" | 85A | 110 | RZ-05TPP-090-05 |



Vipor

Vipor (Popular on Regent, and Monarch)

| D | Wheel iameter Inches) | Tread Width (Inches) | Bearing | Tread/Core Color | Hub Length (Inches) | Axle Size (Inches) | Durometer / Shore Scale | Dynamic Load (Pounds) | |
|---|-----------------------------|----------------------------|---------|---------------------|---------------------------|-----------------------|----------------------------|-----------------------------|--------|
| Г | 2" | 13/16" | Plain | Clear/Grey | 1" | 1/4" | 90A | 80 | 001920 |
| П | 3" | 13/16" | Plain | Clear/Grey | .99" | 1/4" | 85A-90A | 120 | 001899 |
| | 6" | 1-1/4" | Ball | Clear/Grey | 1.59" | 3/8" | 85A-90A | 300 | 009256 |



Features

- A specialized Vipor material provides excellent abrasion resistance with a very high-tech look
- Resistant to chemicals and oils

Solid Urethane

| Wheel Diameter (Inches) | | Bearing | Tread/Core Color | Hub Length (Inches) | Axle Size (Inches) | Durometer / Shore Scale | Dynamic Load (Pounds) | Part Number |
|-------------------------------|----------|---------|---------------------|---------------------------|-----------------------|----------------------------|-----------------------------|----------------|
| 3" | 1-13/16" | Roller | Grey | 2.05" | 7/16" ¹ | 55D-65D | 1,000 | 001587 |

¹Requires spanner# 009290 to utilize 7/16" axle, order separately with wheel.

Features

- Solid urethane construction provides excellent floor protection and durability
- Urethane helps absorb shocks and provide quieter mobility

Glass Filled Nylon

| | (Inches) | Bearing | | Hub Length (Inches) | Axle Size (Inches) | Durometer / Shore Scale | Dynamic Load (Pounds) | Part Number |
|----|----------|-------------------|-------|---------------------------|-----------------------|----------------------------|-----------------------------|----------------|
| 3" | 1-13/16" | Precision Ball | Black | 2.03" | 7/16" | 85D | 1,000 | 006300 |

Features

- High impact resistance
- Handles heavy loads and is extremely durable
- Precision ball bearings provide easy mobility







Regent Vipor Pages 5-7



Sockets

Wood Sockets







| Socket Number | Material | Hole Required | Track Plate | Attachment | Compatible Grip Ring/Grip Neck Fastening | Part Number |
|---------------|----------|----------------|-------------|-------------|--|-------------|
| SR2402ZN-M36 | Metal | 3/8" x 1-5/8" | 3/4" Dia. | Wood Press | 302 | 002719-50 |
| S66Z-B | Metal | 9/16" x 1-1/2" | 2-1/8" Dia. | 1/4" screws | 211, 223, 291 | 002255 |

Welded Sockets



| Socket Number | Material | Hole Required | Track Plate | Compatible Fasten- ings | Part Number |
|---------------|----------|---------------|-------------|----------------------------|-------------|
| S10X | Metal | 0.59" | 0.937" | 211,223, 291, 273 | 618659 |

Round Tube Sockets







Heavy Duty



| | Socket Number | Material | Tubing Gauge | Sock- et O.D. | Tubing I.D. (Dia.) | Compatible Grip Ring/Grip Neck Fastening | Part Number | |
|---|---------------------|---------------|---------------|------------------|--------------------------|--|-------------|--|
| I | Light Duty | | | | | | | |
| ſ | PSR0916BR-PE (5/16) | Plastic/Brown | 9/16", 16 Ga. | 0.450 | 0.433 | 302 | 003027 | |

Heavy Duty

| PSR1616BK-PE (7/16) | Polyethylene Black | 1" -16 Ga. | 0.894 | 0.870 | 223, 211, 291, 273 | 002460 |
|---------------------|--------------------------|----------------|-------|-------|--------------------|--------|
| PSR1618BK-PE (7/16) | Polyethylene Black | 1" -18 Ga. | 0.924 | 0.902 | 223, 211, 291, 273 | 002473 |
| P123 | Polyethylene Grey | 1-1/6" -13 Ga | 0.894 | 0.872 | 223, 211, 291, 273 | 43446 |
| RT123RD | Reinforced Thermoplastic | 1-1/6" -13 Ga | 0.877 | 0.872 | 223, 211, 291, 273 | 43401 |
| RT125RD | Reinforced Thermoplastic | 1" -18 Ga. | 0.907 | 0.902 | 223, 211, 291, 273 | 43403 |
| RT127RD | Reinforced Thermoplastic | 1-1/4" -16 Ga. | 1.125 | 1.12 | 223, 211, 291, 273 | 43405 |

Heavy Duty Metal (002512)

| | , | | | | | |
|--------------------|-------|----------------|---|-------|-------------|--------|
| PSR2616ZN-ST(7/16) | Metal | 1-5/8 "-16 Ga. | - | 1.505 | 211,273,291 | 002512 |
| | | | | | | |

Square Tube Sockets



Light Duty



Heavy Duty



002513

| Socket Number | Material | Tubing Gauge | Sock- et O.D. | Tubing I.D. (Dia.) | Compatible Grip Ring/Grip Neck Fastening | Part Number | |
|---------------------|---------------|--------------|------------------|--------------------------|--|-------------|--|
| Light Duty | | | | | | | |
| PSS1220WH-PE (5/16) | Plastic/White | 3/4" -20 Ga. | 0.695 | 0.678 | 302 | 002500 | |
| PSS1616WH-PE (5/16) | Plastic/White | 1" -16 Ga. | 0.890 | 0.880 | 302 | 002492 | |

Heavy Duty

| PSS1618BK-RT | Glass Filled Nylon | 1" -18 Ga. | 0.916 | 0.902 | 223, 211, 291, 273 | 001640 |
|--------------|--------------------------|-----------------------|-------|-------|--------------------|--------|
| RT620SQ | Reinforced Thermoplastic | 3/4" -16 Ga. | 0.620 | 0.62 | 223, 211, 291, 273 | 43531 |
| EW4689SQ | Polyethylene | 1" -16 Ga. | 0.917 | 0.87 | 223, 211, 291, 273 | 43484 |
| RT880SQ | Reinforced Thermoplastic | 1-1/32" .080 Wall | 0.892 | 0.88 | 223, 211, 291, 273 | 43507 |
| ER4983SQ | Reinforced Thermoplastic | 1" -18 Ga. | 0.900 | 0.902 | 223, 211, 291, 273 | 43491 |
| RT1150SQ | Reinforced Thermoplastic | 1-1/4" -18 Ga | 1.157 | 1.152 | 223, 211, 291, 273 | 43521 |
| RT1400SQ | Reinforced Thermoplastic | 1-1/2" -18 Ga | 1.407 | 1.402 | 223, 211, 291, 273 | 43519 |

Heavy Duty Metal (002513)

| | / | | | | | |
|--------------------|-------|----------------|---|------|-------------|--------|
| PSS2016ZN-ST(7/16) | Metal | 1-1/4", 16 Ga. | _ | 1.13 | 211,273,291 | 002513 |

www.shepherdcasters.com

Sockets

Plastic Socket

| Socket Number | Material/Color | Tubing Gauge | Socket 0.D. | Tube I.D. | Compatible Grip Ring/Grip Neck Fastening | Part Number |
|---------------------|----------------|-----------------|----------------|-----------|--|-------------|
| PSR1213WH-PE (7/16) | Plastic/White | 3/4", .083 wall | .595" | .584" | 223, 211, 291, 273 | 002515 |

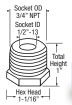


Metal Tee Nut

| Socket Number | Hole Required | Compatible Thread- ed Stem Fastenings | Part Number |
|---------------|---------------|--|-------------|
| Nut SBW33 | 3/8" | 525, 532, 545, 507 | 002348 |



Works with any 741 or 748 fastening. Use with Regent, Z Series, Ultima II & Softech.



| Material | Hex Head | Socket O.D. | Socket I.D. | Total Height | Part Number |
|----------|----------|-------------|-------------|-----------------|-------------|
| Steel | 1-1/16" | 3/4" NPT | 1/2"-13 | 1" | 010003 |

Pipe Thread Socket



| Socket Number | Material* | Overall Height | Hole Diameter | Compatible Grip Ring/ Neck Fast. | Part Number |
|-------------------------------|----------------|-------------------|------------------|-------------------------------------|-------------|
| 90°, w/11/32" Holes and Tabs | Unplated Steel | 1-1/2" | 11/32" | 223, 211, 291, 273 | 003313-20 |
| 180°, w/11/32" Holes and Tabs | Unplated Steel | 1-1/2" | 11/32" | 223, 211, 291, 273 | 003312-20 |

^{*} Note: Zinc plated versions available by special order; consult factory.

Corner Brackets





003313-20



Accessories

Nickel Glides



| Glide Number | Base Diameter | Description | Part Number |
|--------------|------------------|---|-------------|
| CG07NI | 7/8" Dia. | Nail-on Cushioned Rubber Glide w/ Nickel Base | 002408 |

Nickel Glides



| Glide Number | Base Diameter | Stem Dimensions | Description | Part Number |
|--------------|------------------|--------------------|-------------------------------|-------------|
| GB3 | 1-1/4" | 5/16"-18 x 1-1/2" | Rigid Stem Type Phenolic Base | 002332 |
| GB4 | 1-1/2" | 5/16"-18 x 1-1/2" | Rigid Stem Type Phenolic Base | 002333 |
| GB5 | 1-7/8" | 3/8"-16 x 1-7/8" | Rigid Stem Type Phenolic Base | 002336 |

Maxim Hex Nut Glides

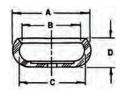


| Base Diameter | Cushion Material | Stem Dimensions | Description | Part Number |
|------------------|---------------------|--------------------|--|-------------|
| 1-3/8" | PVC | 1/4"-20 x 1" | Maxim glides with hex nut at stem base | 002360 |
| 1-3/8" | Polyethylene | 5/16"-18 x 1" | Maxim glides with hex nut at stem base | 002361 |
| 1-3/8" | Polyethylene | 5/16"-18 x 1-1/2" | Maxim glides with hex nut at stem base | 002363 |
| 1-3/8" | Polyethylene | 5/16"-18 x 2" | Maxim glides with hex nut at stem base | 002365 |
| 1-3/8" | Polyethylene | 3/8"-16 x 1" | Maxim glides with hex nut at stem base | 002366 |
| 1-3/8" | Polyethylene | 3/8"-16 x 1-1/2" | Maxim glides with hex nut at stem base | 002369 |
| 1-3/8" | Polyethylene | 3/8"-16 x 3-1/2" | Maxim glides with hex nut at stem base | 002370 |
| 1-3/4" | Polyethylene | 1/4"-20 x 1" | Maxim glides with hex nut at stem base | 002372 |
| 1-3/4" | Polyethylene | 5/16"-18 x 1" | Maxim glides with hex nut at stem base | 002374 |
| 1-3/4" | PVC | 3/8"-16 x 1-1/2" | Maxim glides with hex nut at stem base | 002377 |
| 1-3/4" | Polyethylene | 3/8"-16 x 1-1/2" | Maxim glides with hex nut at stem base | 002378 |

Furniture Glide Retread Caps



| Α | В | C | D | Part Number |
|-------------|-------------|-------------|-----------|-------------|
| 1.120/1.130 | .920/.930 | 1.019/1.029 | .365/.375 | 004632 |
| 1.265/1.275 | .995/1.010 | 1.105/1.115 | .365/.375 | 004634 |
| 1.360/1.375 | 1.130/1.145 | 1.190/1.205 | .345/.390 | 004636 |
| 1.357/1.375 | 1.158/1.180 | 1.245/1.255 | .375/.390 | 004637 |
| 1.360/1.370 | 1.160/1.170 | 1.260/1.270 | .375/.385 | 004638 |
| 1.480/1.490 | 1.255/1.265 | 1.375/1.385 | .415/.425 | 004641 |



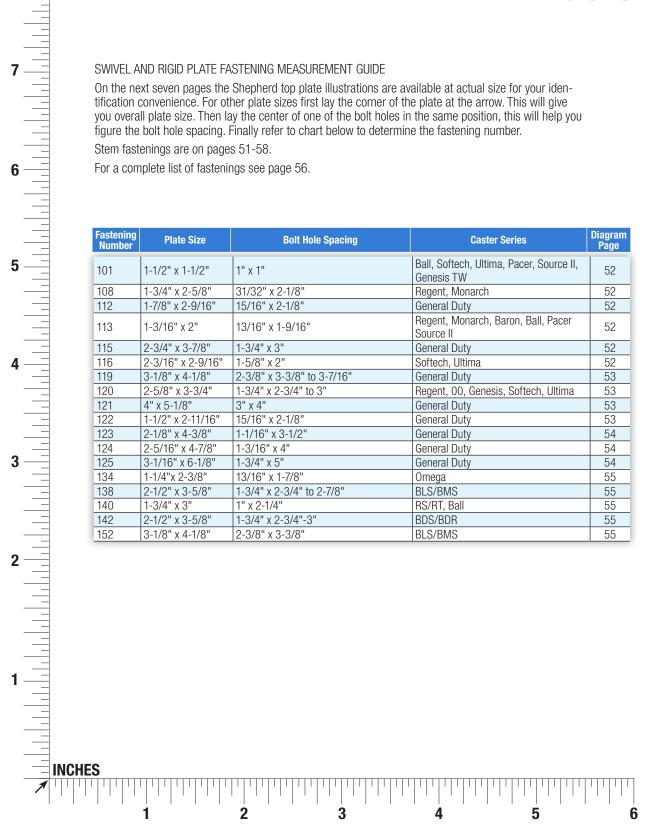
SWIVEL AND RIGID PLATE FASTENING MEASUREMENT GUIDE

On the next seven pages the Shepherd top plate illustrations are available at actual size for your identification convenience. For other plate sizes first lay the corner of the plate at the arrow. This will give you overall plate size. Then lay the center of one of the bolt holes in the same position, this will help you figure the bolt hole spacing. Finally refer to chart below to determine the fastening number.

Stem fastenings are on pages 51-58.

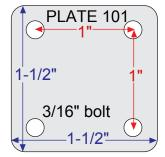
For a complete list of fastenings see page 56.

| Fastening Number | Plate Size | Bolt Hole Spacing | Caster Series | Diagram Page |
|---------------------|-------------------|----------------------------|--|-----------------|
| 101 | 1-1/2" x 1-1/2" | 1" x 1" | Ball, Softech, Ultima, Pacer, Source II, Genesis TW | 52 |
| 108 | 1-3/4" x 2-5/8" | 31/32" x 2-1/8" | Regent, Monarch | 52 |
| 112 | 1-7/8" x 2-9/16" | 15/16" x 2-1/8" | General Duty | 52 |
| 113 | 1-3/16" x 2" | 13/16" x 1-9/16" | Regent, Monarch, Baron, Ball, Pacer Source II | 52 |
| 115 | 2-3/4" x 3-7/8" | 1-3/4" x 3" | General Duty | 52 |
| 116 | 2-3/16" x 2-9/16" | 1-5/8" x 2" | Softech, Ultima | 52 |
| 119 | 3-1/8" x 4-1/8" | 2-3/8" x 3-3/8" to 3-7/16" | General Duty | 53 |
| 120 | 2-5/8" x 3-3/4" | 1-3/4" x 2-3/4" to 3" | Regent, 00, Genesis, Softech, Ultima | 53 |
| 121 | 4" x 5-1/8" | 3" x 4" | General Duty | 53 |
| 122 | 1-1/2" x 2-11/16" | 15/16" x 2-1/8" | General Duty | 53 |
| 123 | 2-1/8" x 4-3/8" | 1-1/16" x 3-1/2" | General Duty | 54 |
| 124 | 2-5/16" x 4-7/8" | 1-3/16" x 4" | General Duty | 54 |
| 125 | 3-1/16" x 6-1/8" | 1-3/4" x 5" | General Duty | 54 |
| 134 | 1-1/4"x 2-3/8" | 13/16" x 1-7/8" | Omega | 55 |
| 138 | 2-1/2" x 3-5/8" | 1-3/4" x 2-3/4" to 2-7/8" | BLS/BMS | 55 |
| 140 | 1-3/4" x 3" | 1" x 2-1/4" | RS/RT, Ball | 55 |
| 142 | 2-1/2" x 3-5/8" | 1-3/4" x 2-3/4"-3" | BDS/BDR | 55 |
| 152 | 3-1/8" x 4-1/8" | 2-3/8" x 3-3/8" | BLS/BMS | 55 |

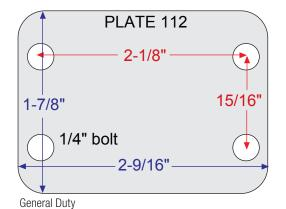


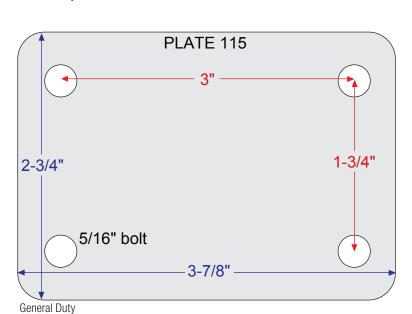


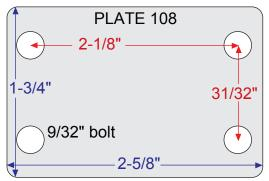
Actual sizes of the more popular top plates.



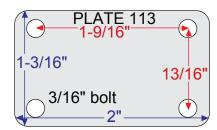
Ball, Softech, Ultima, Pacer, Source II, Genesis TW



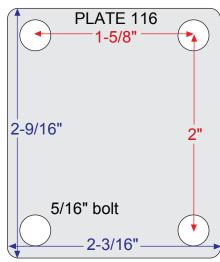




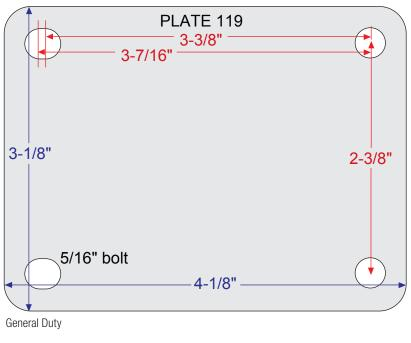
Regent, Monarch

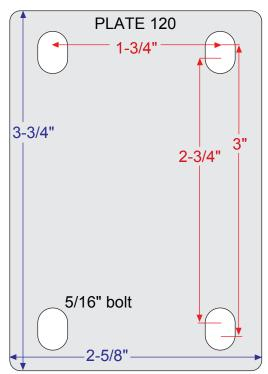


Regent, Monarch, Baron, Ball, Pacer Source II

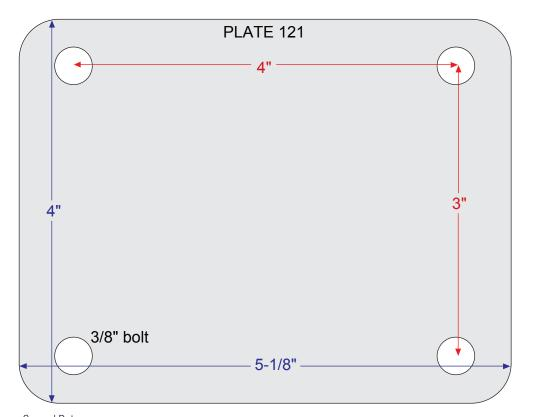



Softech, Ultima





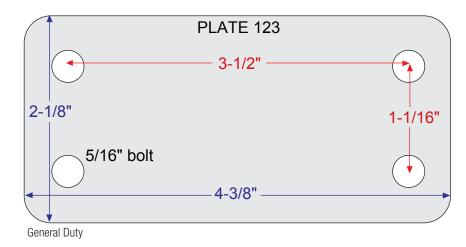
Regent, 00, Genesis, Softech, Ultima

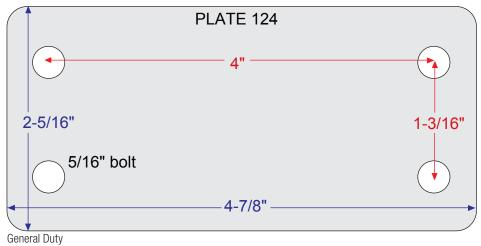


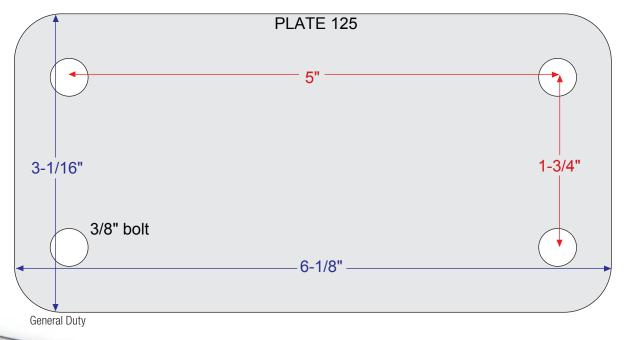


General Duty



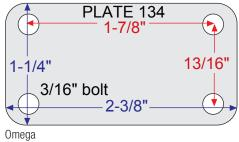






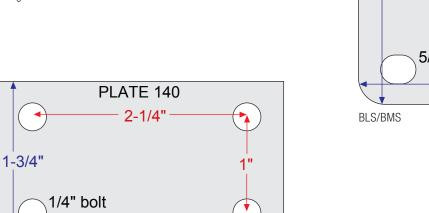
www.shepherdcasters.com

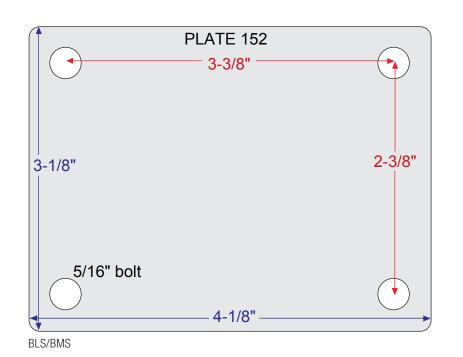
Fastenings

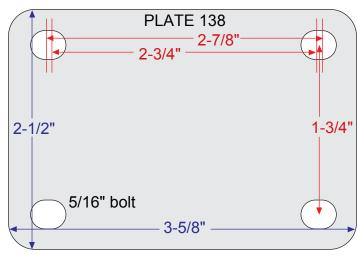


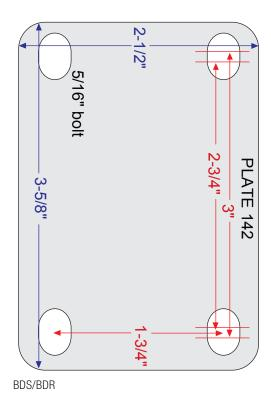
3"

RS/RT











Shepherd Fastenings

| | ora rastorning | 1 | | | | | | | | | | _ | | | | | | | | | |
|-------------|----------------------|---------------------------------------|-----------------------------------|--------------|--------------|--------------|----------------|---|--------------|--------------|--------------|--------------|--------------|--------------|--------------|--------------|--------------|--------------|--------------|--------------|----------------|
| Fastening # | Туре | Size | Bolt Hole | Regent | Monarch | General Duty | Low Profile 00 | Low Profile BLS/BMS | BDS/BDR | 0mega | RS/RT | Eclipse | Genesis | Ball | Baron | Softech | Ultima | Pacer | Source II | Genesis TW | GRX |
| | | | Page Numbers-> | 5-7 | 8 | 9 | 10 | ======================================= | 12 | 13 | 14 | 15 | 16 | 20-21 | 22 | 24-25 | 26-27 | 28 | 29 | 30 | 32-33 |
| 500 | Threaded | 5/16"-18 x 1-1/2" | | \checkmark | | | | | | | | | | | | | | | | | |
| 507 | Threaded | 5/16"-18 x 1" | | \checkmark | \checkmark | | | | $oxed{oxed}$ | \checkmark | |
| 512 | Threaded | 5/16"-18 x 2" | | | | | | | | | | | | V | | | | | | | Ш |
| 525 | Threaded | 5/16"-18 x 1/2" | | | | | | | | | | | | V | | | | V | | | \vdash |
| 526 532 | Threaded Threaded | 5/16"-18 x 1-1/4" 5/16"-18 x 3/4" | | V | | | | | | _ | | | | V | V | | | V | Н | | \vdash |
| 545 | Threaded | 5/16"-18 x 7/8" | | _ | | | | | | | | | | <u> </u> | _ | | | V | | | \vdash |
| 605 | Threaded | 3/8"-16 x 1-1/2" | | \checkmark | \checkmark | | V | | | \checkmark | \checkmark | | V | V | \checkmark | | | V | | | П |
| 634 | Threaded | 3/8"-16 x 1" | | \checkmark | | | | | | | | | | \checkmark | \checkmark | V | V | \checkmark | | V | |
| 637 | Threaded | 3/8"-16 x 3/4" | | \checkmark | | | | | | Y | \checkmark | \checkmark | \checkmark | \checkmark | | \checkmark | \checkmark | \checkmark | \checkmark | \checkmark | \checkmark |
| 639 | Threaded | 3/8"-24 x 5/8" | | | | | | | $oxed{oxed}$ | | | | | \checkmark | | | | \checkmark | | | |
| 705 | Theaded | 1/2"-13 x 2-13/16" | | V | | | | | | | | | | | | | - / | | | | |
| 741 748 | Threaded | 1/2"-13 x 1" | | V | | | V | | V | . / | | | V | | | V | V | | | | V |
| 800 | Threaded Threaded | 1/2"-13 x 1-1/2" 7/16"-14 x 1-1/2" | | V | | | V | | V | Y | V | | V | | | V | V | | | | \vdash |
| 806 | Threaded | 7/16"-14 x 2-1/4" | | V | | | | | | _ | | | | | | | | | | | \Box |
| 824 | Threaded | 5/8"-11 x 1-3/4" | | Ť | | | | | V | | | | | | | | | | | | |
| 825 | Threaded | 3/4"-10 x 1-1/2" | | | | | | | V | | | | | | | | | | | | |
| 828 | Threaded | 1/4"-20 x 5/8" | | | | | | | | | | | | \checkmark | | | | V | | | |
| 844 | Threaded | 1/4"-20 x 1/2" | | | | | | | | | | | | | | | | | ш | | Ш |
| 419 211 | Plain Grip Ring | 7/16" x 1-7/8" 7/16" x 1-7/16" | | ./ | V | _ | V | | | ✓ | Y | <u></u> | ./ | | | | <u> </u> | <u> </u> | | 1 | |
| 222 | Grip Ring | 3/8" x 1" | | V | ~ | | V | | | V | V | <u> </u> | V | V | ✓ | V | ~ | ∨ | V | _ | ✓ ✓ |
| 223 | Grip Ring | 7/16" x 7/8" | | <u> </u> | V | | | | | V | V | V | V | V | V | V | V | V | V | V | |
| 242 | Grip Ring | 7/16" x 1-7/8" | | | | | İ | | | V | V | | | | | · | · | | | | |
| 291 | Grip Ring | 7/16" x 1-1/4" | | | | | | | | | | | \checkmark | | | \checkmark | \checkmark | | | | |
| 302 | Grip Neck | 5/16" x 1-1/2" | | \checkmark | \checkmark | | | | | \checkmark | \checkmark | | | \checkmark | |
| 204 | Grip Band | 7/16" x 2" | | V | | | | | | | | | | | | | | | Ш | - / | Ш |
| 273 1R | Grip Band Plate | 7/16" x 1-3/8" 1-1/16" Dia. | 25/32" and 5/32" hole | V | | _ | V | | | _ | | _ | | | | V | | | Н | V | \vdash |
| 101 | Plate | 1-1/10 Dia. 1-1/2" x 1-1/2" | 1" x 1" | | | | | | | | \vdash | | | V | - | V | V | V | V | V | \vdash |
| 108 | Plate | 1-3/4" x 2-5/8" | 31/32" x 2-1/8" | <u> </u> | V | | | | | _ | | | | _ | | | | | | _ | \Box |
| 112 | Plate | 1-7/8" x 2-9/16" | 15/16" x 2-1/8" | | | V | | | | | | | | | | | | | | | |
| 113 | Plate | 1-3/16" x 2" | 13/16" x 1-9/16" | \checkmark | \checkmark | | | | | | | | | \checkmark | \checkmark | | | ✓ | \checkmark | | П |
| 115 | Plate | 2-3/4" x 3-7/8" | 1-3/4" x 3" | | | \checkmark | | | | | | | | | | | | | | | |
| 116 | Plate | 2-3/16" x 2-9/16" | 1-5/8" x 2" | | | | | | | | | | | | Ш | \checkmark | V | | \Box | | Ш |
| 119 | Plate | 3-1/8" x 4-1/8" | 2-3/8" x 3-3/8" to 3-7/16" | | | V | | | | _ | \square | | | | Ш | | | | | | Н |
| 120 121 | Plate Plate | 2-5/8" x 3-3/4" 4" x 5-1/8" | 1-3/4" x 2-3/4" to 3" 3" x 4" | V | | V | V | | | | | | V | | | V | V | | Ш | | \vdash |
| 122 | Plate | 1-1/2" x 2-11/16" | 15/16" x 2-1/8" | | | ∨ | | | | | | _ | | | | | | | | | Н |
| 123 | Plate | 2-1/8" x 4-3/8" | 1-1/16" x 3-1/2" | | | V | | | | | | | | | | | | | | | \Box |
| 124 | Plate | 2-5/16" x 4-7/8" | 1-3/16" x 4" | | | V | | | | | | | | | | | | | | | П |
| 125 | Plate | 3-1/16" x 6-1/8" | 1-3/4" x 5" | | | \checkmark | | | | | | | | | | | | | | | |
| 134 | Plate | 1-1/4"x 2-3/8" | 13/16" x 1-7/8" | | | | | | | \checkmark | | | | | Ш | | | | | | Ш |
| 138 | Plate | 2-1/2" x 3-5/8" | 1-3/4" x 2-3/4" to 2-7/8" | | | _ | | V | | _ | | | | | | | | | | | \blacksquare |
| 140 142 | Plate Plate | 1-3/4" x 3" 2-1/2" x 3-5/8" | 1" x 2-1/4" 1-3/4" x 2-3/4"-3" | | | | | | V | | V | | | | | | | | | | \vdash |
| 152 | Plate Plate | 3-1/8" x 4-1/8" | 2-3/8" x 3-3/8" | | | | | V | V | | | | | | | | | | | | |
| 153 | Plate | 2-1/2" x 4-1/8" | 1-15/16" x 3-3/8" | | | | | Ť | | | | | | | | | | | | | \Box |
| 403 | Hollow Kingpin | For 3/8" diameter bolts | | | | | | | | V | | | | | | | | | | | |
| 406 | Hollow Kingpin | For 3/8" diameter bolts | | | | | | | | | V | | | | | | | | | | \Box |
| | Expanding Adapters | . 57 676 diamotor bolto | | V | | | | | | | , | | | | | | | | - | | |
| T-10 T00 | Expanding Adaptors | | | . * | - | | | | | | ш | | ш | \Box | \Box | | | | - | 1 | |

www.shepho ste m 223 222 7/16" dia. x 3/8" dia. x 7/8" 291 211 7/16" dia. x 1-1/4" 7/16" dia. x 1-7/16" 419 242 7/16" dia. 7/16" dia. x 1-7/8" x 1-7/8"

STEM FASTENING IDENTIFICATION GUIDE

Match fastening to corresponding illustration. Replacement grip ring stems can be slightly shorter than original stem and still be suitable. A rounded or squared stem head has no effect on fit. All fastenings shown are actual size.

Plain Stem



Grip Ring Stem



Threaded Stem



| 507 5/16" dia. UNC18 x | 545 5/16" dia. UNC18 x 7/8" | 532 5/16" dia. UNC18 x 3/4" | 525 5/16" dia. UNC18 x 1/2" | 828 1/4" dia. UNF20 x 5/8" | 844 1/4" dia. UNF20 x 1/2" |
|-------------------------------------|---|---|---|--|--|
|-------------------------------------|---|---|---|--|--|









Grip Neck Stem



Grip Ring Brass Band Stem



Threaded Stem Continued



| | | 3⁄8" dia. |
|-----------|-----------|-----------|
| | | UNC16 x |
| | 634 | 1-1/2" |
| 637 | 3⁄8" dia. | |
| 3/8" dia. | UNC16 x | |
| UNC16 x | 1" | |
| UNUTOX | | |

605

800

7/16" dia.

806 7/16" dia. UNC14 x 2-1/4" UNC14 x

2-13/16" 741 1/2" dia. UNC13 x

748 1/2" dia. UNC13 x 1-1/2"

705 1/2" dia. UNC13 x

> 824 5/8" dia. UNC11 x 1-3/4"

825 3/4" dia. UNC10 x 1-1/2"

3/4"

www.shepherdcasters.com





Product Revisions 2024

| Colson Group Brand | Action | Removed | Replace With | | |
|-----------------------|------------------------|------------------------------------|------------------------|--|--|
| Dianu | | Institutional 3" to 5" Diameter | PEMCO A-Line | | |
| | | Institutional 6" Diameter | Colson 2 Series 6" | | |
| | Removed | Starlet Series | Planet (closest) | | |
| | Series | Satellite Series | Planet (closest) | | |
| Tshepherd | | Cosmo Series | Saturn (closest) | | |
| | | Nova Series | Saturn (closest) | | |
| | | | | | |
| | Removed | Satin Chrome - decorative casters | Not Applicable, high | | |
| | Colors | Brass plate - Pacer | MOQ required | | |
| | | Satin Chrome - Pacer | | | |
| | | 02 | Colson 2 Series | | |
| | | E5 | PEMCO E-Line Stainless | | |
| | | 68 | Albion 38 Series | | |
| | | 05 | Defender | | |
| | | 41 | Albion 42 | | |
| | Removed | 216 | 115 (Closest) | | |
| | Series | 263 | Not Applicable | | |
| | | 281 | Not Applicable | | |
| | | 290 | Albion 415 Series | | |
| ALBION | | 295 | Albion 615 Series | | |
| ALDIUN | | Bassick Honcho | Not Applicable | | |
| | | Jarvis Air Cargo | Albion 03 | | |
| | | DC | DC | | |
| | | P2 | P2 | | |
| | Re- | 04 | 04 | | |
| | moved, | 63 | 63 | | |
| | but still available | 92 | 92 | | |
| | avaliable | 292 | 292 | | |
| | | 93 | 93 | | |
| | | 293 | 293 | | |

| Colson Group Brand | Action | Removed | Replace With |
|-----------------------|----------------------|----------------------|--------------------------------|
| Diana | | Enforcer 4 & 6 | Albion 110 |
| | | Enforcer 7 & 8 | Albion 310 |
| | Removed | 4 Series SS | Defender D4 |
| | Series | 4 Series Encore | 4 Series or Pemco E-line |
| | | 4 Series Encore SS | Pemco E-Line SS |
| | | Commander | Albion NX |
| nolone: | Removed | Conquest | CG-Max |
| colson* | Wheels | Triumph | CG-Max |
| | | Forged Steel | Albion FS |
| | Domovod | Mold on Rubber | Albion MR |
| | Removed 2.5" - 3" | Mold on Polyurethane | Albion PY |
| | Wide | Phenolic | Albion TM |
| | Tread Wheels | Cast Iron | Albion CI |
| | wileels | V-Groove | Albion VG/VL |
| | | TW | Shepherd PUT |
| | | GT | Shepherd PSF |
| | | DL | Not Applicable |
| | | SL | MedCaster BBTEK / DT |
| | | Optimus | MedCaster Avant 75mm |
| | | CH | MedCaster FX Chrome |
| | | CX | MedCaster FX Chrome |
| | | CP | Not Applicable |
| | | SS (2" Wide) | Defender D4 |
| | | Original SX | MedCaster SX Gen 2 |
| | | AC | MedCaster SX Gen 2 |
| MedCaster | Removed | MP - Marquee | MedCaster Avant |
| | Series | PG | MedCaster Avant |
| | | PT | MedCaster TT & CT |
| | | MU | MedCaster TT & CT |
| | | PC | MedCaster 390 Series (Rhombus) |
| | | PP | MedCaster 391 Series (Rhombus) |
| | | PL | MedCaster TT & CT |
| | | MB | MedCaster 390 & 391 (Rhombus) |
| | | 389 | Not Applicable |
| | | 399 | Available from Colson EU |
| | | 367 | MedCaster FX Chrome |













ALBION COLSON

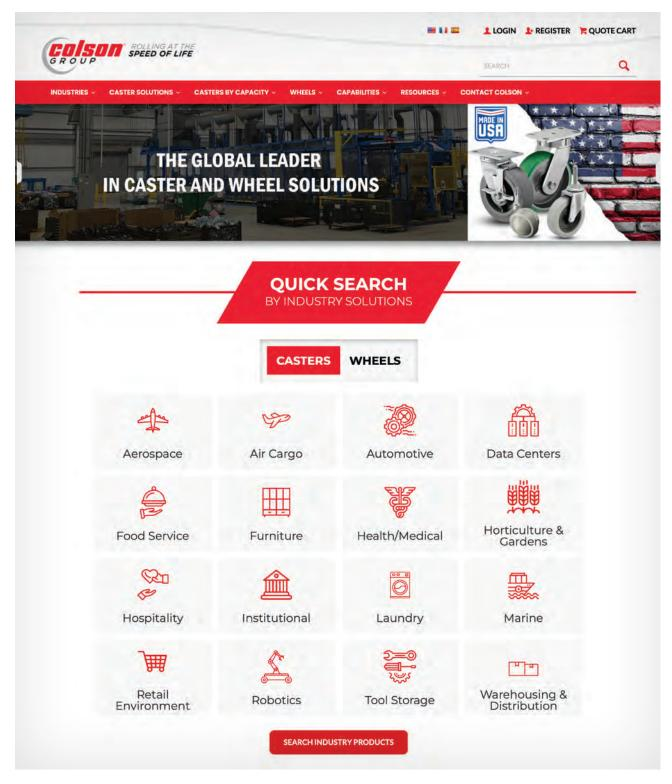
SHEPHERD

MEDCASTER

PEMCO EVERYTHING



Visit www.colsongroupusa.com to discover how easy it is to choose the right caster for your specific application.







To find all Colson Group literature at one convenient location visit www.castercatalogs.com

Innovative caster solutions from the brands you know and trust! www.colsongroupusa.com • 800-253-0868









